$Bk \downarrow P_{\xi}$

TWp. Cor. NE. 1893 10 113

1

1	<u></u>	4.S.1	0.
	·	Bk. Pg.	1/16 Bk. Pg.
SW	1982	B-1047	N on W 1982 B-1057
NW	1982	B-1048	CN 1982 B-1057
SW	1982	B-1048	W on S 1982 B-1057
NW	1982	B-1046	CS 1982 B-1057
NE	1982	B-1057	SW 1982 B-1057
NW	1982	B-1057	See Map for 1/64ths B-1057
SW	1982	B-1057	222 122 270 tens 2 2037
SE	1982	B-1057	
W^{1}_{4}	1982	B-1047	W-E-W 1/256 1982 B-1046
W^{1}_{4}	1982	B-1048	= 1,230 1302 B-1040
$S^{\frac{1}{4}}$	1982	B-1057	
N^{1}_{4}	1982	B-1057	
W^{1}_{4}	1982	B-1057	
C^{1}	1982	B-1057	
E^{1}	1982	B-1057	

1	-	·	4.S	.10.
SE NW NW NW NE NE NE NE SW	1893 1933 1962 1965 1965 1976 1981	Bk. 10 1 3 B-505 B-505 A-3005 A-4572 F-40-3	Pg. 114 506 173	1/16 Bk. Pg. E on S Bdry. 1897 S3 124 E on N Bdry. 1959 A-822 N on W 1984 A-5136 CN 1984 A-5136
S 4 S 4 N 4 S 4 S 4 S 4 N 3 N 4 N 4 N 1 N 1 N 1 N 1 N 1 / 4	1905 1905 1965 1958 1969 1965 1977 1901	1 4 B-505 A-765 Re/W Bi 5 A-3118 S3/354	57 17 n# 743 51	C-W-W 1/64 1984 A-5136 C-E-W 1/64 1984 A-5136 C-W-W 1/64 1985 B-1187 C-E-W 1/64 1985 B-1187

			4.S.10.	
1		Bk.	Pg.	1/16
NW	1970	3	366	
NE	1894	10	113	
NE	1965	2	594	
NW	1971	B-608		
NE	1974	B-661		
NE	1974	5	295	
NE	1976	A-289		
NE	1982	Re/W	Bin#562	
N ¹ 4	1976	Re/W 1	3in#566	
S ¹ 4	1979	B-847		
S ¹ 4	1979	B-855		
$S^{\frac{1}{4}}$	1981	B-991		
E		A-528	5	
$N_{\frac{1}{4}}$	1976	R/W #	648	

Bk. ₽g.

1			4.S.10.		
SE	1984	BK.	Pg. 1/16	Bk.	Pg.
SE	1984	B-1179 B-1178	N on W	1989	A-5848
NE	1984	B-1178	CS 1/16	1993	B-1700
SE	1989	A-5842			
SW	1990	F-20-21			
SE NE		A-714 A-822			
NE		A-2101			
NE	1995	B-1892			
SE	1995	B-1892			
E^{1}_{4}	1984	B-1178			
$C^{\frac{1}{4}}$ $S^{\frac{1}{4}}$ $S^{\frac{1}{4}}$	1985	A-5285			
S ‡	1990	F-20-21			
S 		A-714			
N 	7000	A-3005			
C 1	1993	B-1700			
			1		

٠,

4.	S		1	0	
----	---	--	---	---	--

NE	1995	B-1896	
SE	1995	B-1896	
NE	1999	P-525	

	B-2250
1999	B-2250
1999	B-2325
2002	B-2546
	1999 1999 1999 2002

$\overline{C_{\frac{1}{4}}}$	1996	B-1991
C 1/4 S 1/4 E 1/4	1999	B-2250
	2003	B-2631
S¼	2005	B-2839
S¼	2005	P-771

٠,

NE NE SE SW NW NW SE	1982 1982 1982 1983 1983 1963 1990	Bk. Pg. 4.S.10. B-1046 B-1057 B-1057 B-1141 B-1141 R/W Bin #646 F-20-21	1/16 N on E See map for N on W N on E NE CN E on N N on E	1982 1/64ths 1983 1984 1984 1984 1984 1984 1989	B-1057 B-1057 B-1141 A-5136 A-5136 B-1168 B-1168 B-1168 A-5848
E ¹ 4 W ¹ 4	1982 1983	B-1057 B-1141	NE 1/16 N on E CN 1/16 NE 1/16	1989 1999 1999 1999	A-5848 B-2325 B-2325 B-2325

	2 NW SW NE SE SW	1974 1969 19 1982 1982	4.S.10. Re/W Bin#582 Re/W Bin #720 F-40-335 6 194 B-1047	NE 1/16 E on S E on S N on E CN	19 1982 1982 1982 1982	F-40-335 B-1047 B-1048 B-1048 B-1048
	SE	1982	B-1047	NE	1982	B-1048
	SW	1982	B-1048	CN	1982	B-1058
	SE	1982	B-1048	NE	1982	B-1058
	NE	1982	B-1048	E on N	1982	B-1048
_	NW	1982	B-1048			
	S ¹ ⁄ ₄	1982	B-1047	C-E-NW 1/64	1982	D 10/0
	$S^{\frac{1}{4}}$	1982	B-1048	C-E-W 1/64	1982	B-1048
	N^{1}_{4}	1982	B-1048	N-S 1/64	1982	B-1048 B-1048
	E^{1}_{4}	1982	B-1048	S-S 1/64	1982	
	W^{1}_{4}	1982	B-1048	3-3 1/04	1902	B-1048
	C ¹ 4	1982	B-1048		·	-

2			4.5.10.		1/16th	<u> </u>
NE NE NW NE NW NE NW	1933 1 / 1962 3 / 1965 B-5 1958 2 / 1970 3 / 1970 3 / 1971 B-6	409 366 367 08	E E	on N on N	1971 1971	B-608 5 / 186
W 14 14 14 14 14 14 14 14 14 14 14 14 14	1971 R/W					

3		4.S.10.	1/16th
NE	1965 2 / 409		
NE NE	1970 3 / 367 1971 B-608		
NE	1974 R/W #646		
SE SW	1969 R/W #720 5 / 359		
JN	3 / 303		
N 1	1952 2 / 261		
N	1 / 507		
$N_{\frac{1}{4}}$	1970 3 / 368		
E	1970 3 / 364		
Eå	1962 R/W #719		
• • i	1963 R/W #645		

3		4.S.1	0.
SW	1979	Bk. Pg.	1/16
SE	1982	B-1047	N on E
NE	1982	B-1048	CN
SE	1982	B-1048	
SW	1983	B-1141	
SE	1983	B-1141	
NE	1983	B-1141	
NW	1983	B-1141	
SW	1985	B-1189	
NW NE	1963	R/W Bin #6 4 6	
E^{1}	1982	B-1048	
E^{1}_{4}	1983	B-1141	
W^{1}_{4}	1983	B-1141	
S^{1}_{4}	1983	B-1141	
N_{4}^{1}	1983	B-1141	
		·	

Bk. Pg. B-1141 &-//4/

1983

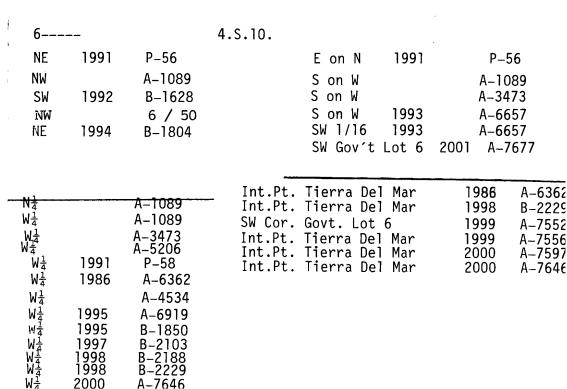
	4			4.S.10	•		
	NW SE	1964	Bk. A-1138 5 35		1/16	Bk.	Pg.
	SE SE NE SE	1979 1983 1983 1985	B-881 B-1141 B-1141 B-1189				
:	E ¹ 4 N ¹ 4	1983 1983	B-1141 B-1141				

•			•				
	5		4.5.10).			
	NW	1970	A-20 2 2	1/16		bk	Þξ
Ì	NE	1964	A-1138				
	NW	1976	Re/W bin #6 43				
	NW	1 978	6 50				
	NW	1979	B-881				
	NW	1978	6 104				
	NW,	SW 1987	B-1282	***************************************			
	$N^{\frac{1}{4}}$	1961	Re/wBin	MC.N.	1896	s 3	80-
	S₫	1987	B-1282				
	Wł	1987	B-1282				

 $\overline{W}^{\frac{1}{4}}$ 2003 B-2631 TierraDel Ma

TierraDel Mar Int. Pt. 2003 Tierra Del Mar Int Pt 2003 A-7819 B-2656

(
6		4.S.1	0.			
SW-RM NE	1979 1979	Bk. Pg. B-881 B-881	1/16 W on S. W on S.	1979 1982	Bk. Pg B-881 B-1043	;•
NE NE SW WC SE SW SW SW	1978 1987 1987 1987 1989 1990	6 104 B-1282 B-1282 B-1282 A-5904 P-27 P-36	E on N CN NEar 3 S on W SW CS	1987 1987 1987 1987 1987 1987	B-1282 B-1282 B-1282 B-1282 B-1282 B-1282	
W ¹ z N ¹ z	1979 1979	B-881 B-881	W on S Tierra-Del-	1987	B-1282 R/W #718	_
W ¹ 4	1983 1 987	A-4942 B-1282	Int.Pt. T. [SE,NE,NW Cor	Del Mar	A-6108	-2
W 1 C 1 E 1 S 1	1987 1987 1987 1987	B-1282 B-1282 B-1282	CSN 1/64	1987	B-1282	
$W^{\frac{1}{4}}$	1990	B-1282 A-6025	· ,			



NW 1888 10 57 NW S NW? 1896 10 131 S on W A NW 1963 A-1089 NE 1970 A=2002 NE 1976 Re/W Bin #643 SW 1978 A-3518 SW 1978 A-3473 N\frac{1}{4} 1960 2 503 Int.Pt. Tierra Del Mar Bch N\frac{1}{4} 1960 3 173 N\frac{1}{4} 1960 3 173 N\frac{1}{4} 1925 45 96 W\frac{1}{4} 1963 A-1085 W\frac{1}{4} 1975 Re/W Bin #7/8						
ľ	6-		Bk			Bk P g
	NM3	1896	10 10	57 131	NW	\$3 6นุ้ A-3518
1	ne Sw	1976 1978	Re/1 A-35	W Bin # 518	643	· · · · · · · · · · · · · · · · · · ·
	W 를 N 호 N를	A- 154 1960	s3 3	6l ₄ 173		
	W 4 W 4 N 4 W 4 W 4		Re/W	Bin #7 Bin# 7 18		

7 SW NW NW	 A-248 A-1089 A-1085	4.S.10. W on S	1/16 2004	B-274
S'S W W W W W W S	A-1089 A-1085 A-3478 B-881 1997 C-473 1997 P-410 1999 B-2275 2000 B-2332 2001 P-635 2004 B-2748	SW Cor Govt. Lot 2 NW cor Govt. Lot 3 Nantucket Shores SW Cor. Govt. Lot 2	1997 1997 1997 1997	B-2087 B-2087 C-473 P-410

7		4.S.10.				
		Bk. Pg.	1/16		Bk. Pg.	
NW	1978	A-3518	S on W	1979	B-828	
NW	1978	A-3473	W on N	1979	B-881	
SW	1978	Re/ W Bin#724	CE	1979	B-881	
SW	1979	B-828	W on N	1982	B-1043	
SE	1979	B-881	CW	1982	B-1043	
NW-RM	1979	B-881				
SE	1981	B-1010				
SE	1982	B-1043				
SW	1982	B-1043				
SW Wa	1978	A-3518				
S ¹ 4	1925	Bk 45 pg. 88				
S ¹ 4	1979	Re/WBin #72 5				
S ¹ 4	1 979	B-828				
$W^{\frac{1}{4}}$	1979	B-828				
$S^{\frac{1}{4}}$	1979	в-881				
S ¹ 4	1982	B-1043				
W^{1}_{4}	1982	B-1043				

```
4.5.10.
                              Pg. 63
                                                   1/16
                    Bk.
                                                                          Bk.
                                                                                    Pg.
SW
        1888
                    10
        1888
SW
                              65
                    10
         1970
                     3
                              363
SE
SW
         1960
                     Re/W
                              Bin #730
          1978
SW
                   R/W Bin #724
S 1/4
        1893
                    10
                              102
        1961
                              99
Sł
                 "Ct-21-80
W^{\frac{1}{4}}
       1963
                     A-1085
W^{\frac{1}{4}}
       1963
                     A-1089
S<sup>1</sup>4
                     A-248
W^{\frac{1}{4}}
                     B-379
W^{\frac{1}{4}}
          1975
                     Re/W Bin #723
Wả
                     A-3473
```

7			4.5.10		
			1/16		
NW NE SW NW NW NW NW NA CA A WA	C 1987 1987 1987 1987 1989 1990 1992 1987 1987 1987 1987 1987	B-1282 B-1282 B-1282 B-1282 A-5904 P-27 P-36 B-1628 B-1282 B-1282 B-1282 B-1282 B-1282 A-5904	W on N NW CN S on W SW CS SE W on S E on S E on S	1987 1987 1987 1987 1987 1987 1987 1987	B-1282 B-1282 B-1282 B-1282 B-1282 B-1282 B-1282 B-1282 B-1282 B-1538 B-1628 1994 B-1817
W 1/4 W 1/4 S 1/4 W 1/4 W 1/4	1990 1990 1991 1992 1994	7 22 P-36 B-1538 B-1628 B-1817			

SW SE SW SE NW SE	1981 1981 1982 1985 1987 1987	Bk. B-1010 B-1010 B-1043 B-1189 B-1282 B-1282	4.S	3.10. 1/16
S ¹ ⁄ ₄ N 1 W 1	1981 1987 1987	B-1010 B-1282 B-1282		

Bk.

Pg.

8		4.5.10.
SE.	1959	Bk• Pg• 2 400
SW SE SW SE SE	1970 1970 1979 1980 1970	3 363 5 29-30 B-881 Re/W Bin #729 Re/W Bin #728
\$\frac{1}{4}\$ \$S\frac{1}{4}\$ \$S\frac{1}{4}\$	1959 1964 1977 1959	2 400 Re/W Bin #726 R/W Bin #727

9)	•		4.S.10.	•	,		
			Bk.	Pg∙	1/16		Bk.	Þg.
	SW	1958	2	400	W on S	1998	B-2164	_
5	SW	197 0	5	29 - 30	W on S	1998	B-2196	
1	NE		5	359		, , , ,		
I	NE	1979	B-881					
5	SW	1980	Re/W 1	3in #7 2 9		٠		
	SW	1981	B-101	0				
Ī	NE	1983	B-114	1				
1	NE	1985	B-1189	9				
5	SE	1985	B-118	9				
5	SW	1985	B-118	9				
	SW	1970	R/W B	in #728				
	S ¹ 4	1985	B-118	9	_			
	E ¹ 4	1985	B-1189					
•	- 4	1703	n-TTO:	7				

,					
10		4.S.10	o .		
NW	1983	B-1141	W-E 1/64	1985	B-1
NE	1983	B-1141			
NW	1985	B-1189			
SW	1985	B-1189			
SE	1985	B-1189			
SE		A-4918			
1					
N ¹ 4	1983	B-1141			
N ¹ 4 S ¹ 4	1985	B-1189			
W ¹ 4	1985	B-1189			

. 2	4	, •			
10		4.S.10. Вк. Pg.			
NE	1969	Re/W Bin #720			
NW .		5 359			
NW	1979	B-881			
NE	1982	B-1047	~		
SE	1982	B-1047			
NE	1982	B-1048			
SE	1982	B-1056			
 S 1	1955	1 240		1.000	
S 4	1976	Re/W Bin #7 31	W-E 1/64	1982	B-104
E^{1}_{4}	1982	B-1047			
E ¹ ⁄ ₄	1983	A-4918			•

SE SE SE SE SE SE SE	1993 1993 1999 2001 2002 2002	B-1652 A-6600 B-2271 A-7655 B-2576 P-668	4.5.10	0.	CN 1/16 NE 1/16	1996 1997	B-1967 B-2058
SES ES W	1993 1993 1997 1999 2002 2002 2005	B-1652 P-69 C-442 B-2058 B-2271 B-2576 P-668					

```
4.S.10.
                         Bk.
                                            1/16,
                              Pg∙
                                                                   Bk.
                                                                            Pg.
         1972
                         A-2302
SE
                         Re/W Bin #720
NW
          1969
         1932
                         F-28-15
SE
SE
          1976
                         Re/W Bin #738
SE
          1963
                         5
                               371
NW
          1983
                         B-1141
Sł
          1964
                        A-1124
S1/4
         1955
                        A-617
Ε¥
         1954
                      A-584
Ε'n
         1911
                      "Ct 6 66
Sł
                      A-1032
Sł
         1963
                      A-1096
E^{\frac{1}{2}}
         1951
                      "C&P" pg.65
C1/2
         1918
                      Bk. L-29 pg.6
E4
                      Re/W Bin #744
         1969
S\
         1972
                      Re/W Bin #732
Sł
          1972
                      A-2285
S뉴
Eà
                     A-3442
A-3602
         1978
          1978
```

11		4.S.			
		Bk. Pg.	1/16		Bk. Pg.
SE	1979	B-855	E on N	1982	B-1047
NE ·	1982	6 194	E on N	1982	B-1048
NW	1982	B-1047	CN	1984	A-5170
NE	1982	B-1047			
SW	1982	B-1047			
NW	1982	B-1048			
NE	1982	B-1048			
NE	1982	B-1057			
SW	1982	B-1056			
E ¹ 4	1979	B-855			
\$ \$ 1/4	1981	A-4573			
N ¹ Z	1982	B-1047			
S ¹ ₄	1982	B-1047			
E ¹ 4	1982	B-1047			
W^{1}_{4}	1982	B-1047			
$N^{\frac{1}{4}}$	1982	B-1048			
W ¹ 4	1983	A-4918			
W-4 S ¹ 4	1984				
34	1904	A-5170			

SW SE SE SE SE SE SE SE SE SE SE SE SE SE	1985 1986 1986 1987 1990 1990	Bk. Pg. 4.S.10. B-1189 A-5425 A-5345 B-1281 F-20-21 A-6127 P-69 A-1902, A-1032 A-5229 A-4918	1/16 S on E SE 1/16 E on S SE 1/16 CW	1986 1990 1992 1992	Bk. Pg. A-5425 B-1416 P-69 P-69 A-4918
E	1986 1990 1992 1992 1992	A-5425 F-20-21 7 132 P-69 P-69 A-1287 A-1231			

	11		4.S.10. 1/16th
SE SE SE SE SE SE	1900 1966 1963 1932 1978	S3 / 338 B-526 4 / 100 A-1814 F-28-15 A-3602	
된 S E S E E E S E C S S	1893 1902 1900 1899 1911 1899 1954 1954 1968	10 / 114 S3 / 400 S3 / 338 S3 / 244 C1 4 / 28 A-505 A-514 S3 / 244 A-584 A-584 A-584 R/W #732 A-2957	In. Pt. I.O.O.F. #114 S3 / 400

12			4.5.10.	•	1/16th	
SW SW SW SE	1999 2001 2002 2002 2005	B-2271 A-7655 B-2576 P-668 B-2839		W on S W on N	2001 2002	B-2476 B-2546
N 1	1999	P 2250				
N ¹ 4 S ¹ 4 N ¹ 4 E ¹ 4	2001	B-2250 P-637				
N_{4}^{1}	2005	B-2839				
E¼	2005	B-2839				
S¼	2005	B-2839				
C¼	2005	B-2839				
N¼	2005	P-771				
S¼	2005	D 771				
U 4	2005	P-771				

, . 						
12			4.S.10.			
		Bk.	Pg.	1/16		$\mathtt{B}_{\mathbf{k}ullet}$
SW	1972	A-2302	2			••
SW	1932	F-28-	15			
SW	1976	Re/W I	Bin #738			
SW	1963		71			
SE	1976	Re/W	Bin #733			
SE	1976	5 3	81			
SW	1978	A-360	2			
SE	1982	B-107	9			
$N^{\frac{1}{4}}$	1958	A- 765		.		
S¹₄		R % W Bi	n			
Siz	1972	A-230	-			
$N^{\frac{1}{4}}$	1969	R∲W Bi	n #743			
$W^{\frac{1}{4}}$	1951	"C\P"	65			
$W^{\frac{1}{4}}$	1954	A-584				
$W^{\frac{1}{4}}$	1969	See Re/	W B i n# 744			
S₽₩	1 969	R/W	Bin #745			
S ¹ 4	1975	в - 695	:	~		
E ¹ / ₄	1976		382			
W ¹ 4	1978	A-3602				

·	• •	•								
12			4.S.10.	•						
		Bk.	Pg.		1/16				Bk.	Pg.
SW	1962	4	100		-		Bdry		A-199	
NE	1893	10	114		SW		-		A-199	
SW	1900	S3	338		SW			1896	S3	84
SW	1966	B-526			E on	N	Bdry	S3	84	
SE	1966	B-526					Bdry.		B- 52	26
NE	1893	10	114				Bdry.		B-526	
SW		A-181	4		W on		•	190 0	s3	338
SW	1932	F-28-	15							
N¹₄	1905	1	57	4						
W l a	1893	10	114							
S ¹ 4	1900	s3	338							
W ¹ 4	1900	s3	338							
S ¹ 4	1966	B-526								•
$S^{\frac{1}{4}}$	1966	B-525								
$W^{\frac{1}{4}}$	A-505									
$W^{\frac{1}{4}}$	A-514									
$W^{\frac{1}{4}}$	1954	A-584								
$W^{\frac{1}{4}}$	1911	"Ct 6								
$N^{\frac{1}{4}}$	1905	4	17							
E½	1982	B-107		7 7						

12			4.S.10.			
		Bk.	Pg.	1/16		Bk. Pg.
NE	1984	B-1178		S on W	1986	A-5425
NE	1984	B-1179		N on E	1989	A-5842
SE	1984	B-1179		N on E	1990	P-25
SW	1986	A-5425				
SW	1986	A-5345				
SW	1987	B-1281				
NE	1989	A-5842				
· NW	1990	F-20-21				
SW	1990	A-6127				
SE	1991	B-1556				
E ¹ ⁄ ₄	1984	B-1179				
W 1	1986	A-5425				
S 1	1987	B-1281				•
E	1989	A-5842				
	1990	F-20-21				
N	1990	F-20-21				
F1	1990	P-25				
S 4	1991	B-1556				
J 4	1551	D-1330				

-	12			4.S.10.				
-	SW NE SE SW SW SW SW NE NE	1992 1993 1993 1995 1995	P-69 A-714 A-5439 A-5229 A-1902 A-1032 B-1652 A-6600 B-1892 B-1896			W on S E on S W on S W on S W on N	F-40- F-40- 1997 1998 1999	
	W N S S W S W S S S S W S S S S S S S S	1992 1997 1997 1998 1998	P-69 A-714 A-3732 A-1666 A-1231 F-40-203 B-2058 B-2105 B-2164 B2186		·,			

. 12		4.5.10	•		
		Bk. Pg.	1/16		Bk. Pg.
SW SE	19 7 9 1 979	B-855 A-4023	SW W on N	19 7 9 1 982	B-855 B-1057
SE	1980	Re/W Bin #735			
NW	1982	6 194			
NW	1982	B-1047			
NW	1982	B-1048			
NW	1982	B-1057			
NE	1982	В-1057			
$N^{\frac{1}{4}}$	1979	B-847			
S ¹ 4	1979	B-847			
$W^{\frac{1}{4}}$	1979	B-855			
$N^{\frac{1}{4}}$	197 9	B-855			
E ¹ 4	1979	B-855	,		
S ¹ 4	197 9	B-855			
S ¹ ⁄ ₄	1979	A-4023			
N^{1}_{4}	1981	B-991			
W ¹ ⁄₄	1982	B-1047			
N ¹ 4	1982	B-1057	\frown		
E ¹ /	1.982	R_1057			

13			4\$10
NW	2002	B-2576	
NW	2002	P-668	
SE	2003	P-703	
SE	2003	B-2688	
NE	2005	B-2839	
S 1/4	2003	P-703	
S 1/4	2003	B-2688	
N 1/4	2005	B-2839	
N 1/4	2005	P-771	

1/16th

13	
NE 1984 B-1179 NW 1/16 1987 B-1281 SE 1985 A-5263 NW 1/16 1988 A-5607 SW 1985 B-1205 NW 1/16 1989 A-5841 SE 1986 A-5425 NW 1/16 1989 B-1416 NW 1/16 1989 B-1416	
SE 1985 A-5263 NW 1/16 1988 A-5607 SW 1985 B-1205 NW 1/16 1988 A-5607 SE 1986 A-5353 NW 1/16 1989 A-5841 NW 1/16 1989 B-1416	Pg.
SE 1986 A-5353 NW 1/16 1989 A-5841 NW 1986 A-5425 NW 1/16 1989 B-1416	81
NW 1/16 1989 B-1416	
NW 1986 A-5345 CN 1/16 1991 B-1556	16
NW 1987 B-1281 NW 1990 A-6127	,,
NF 1991 R_1556	433
S坛 1985 A-5263 Int.Pt. Hebo Riverside C-42	-422
S 1 1986 A-5353 W 1 1987 B-1281	
N 1 1987 B-1281	
E ¹ / ₄ 1987 B-1281	
$\begin{array}{cccccccccccccccccccccccccccccccccccc$	
$N_{\frac{1}{4}}$ 1991 B-1556	
$ \begin{array}{ccccccccccccccccccccccccccccccccc$	

	, , ,	. ~.					
13			4.S.	10.			
SW	1900	Bk. s3	Pg. 338	1/16 NW	(19 +7)	Bk. A-304	Pg.
NW NW	1900 1966	s3 B - 526	338	W on	N Bdry . (1947)	A-304	A
NE	1966	B - 526		W on SE	A Bdry.	A-199 A-206	A - 19
SE NW	19 71 1972	See Re/1 A-2302	W Bin #740	W on E on	N Bdry. N Bdry.	B-526 B-526	
NW	1932	F-28-15		N on	E Bdry.	B-526	
NW	1976	Re/W B:	ⁱⁿ #7 3 8	SE - NW ?	1958 1972	A-767	
S S N E C W S N N W N N W N	1900 1900 1966 1966 1966 1966 1966 1972	2 \$3 \$3 \$-526 8-526 8-526 8-526 8-526 A-2302 A-2302	30 338 338	\ \ \ \ \ \ \ \ \ \ \ \ \ \ \ \ \ \ \	1372	A-2302	

13		4.s.10.		
NW	1963	5 371		,
NE	1976	Re/W Bin #733	NW 1/16	1987 B-1270
SW	1 976	Re/W Bin #736	CN	A-2467
NE	1976	5 381	CN	N- L-107
NW	1978	A-3602		
SW	1979	Re/W Bin #7 41		
NE	1979	A-4023		
NE	1980	Re/W Bin #735		
SE	1980	A-4153		
$N^{\frac{1}{4}}$	19 7 9	B-847		
$N^{\frac{1}{4}}$	1979	B-855		
N_{4}^{1}	1979	A-4023		
$\begin{array}{c} C\frac{1}{4} \\ N\frac{1}{4} \end{array}$	1972	A-2302 A-3732		

13		4.S.	10.		
		Bk. Pg.	1/16	Bk.	Pg.
SW	1981	B-986			J
SW	1981	B-987			
SE	1981	B-987			
SE	1981	B-1009			
SE	1981	B-1027			
SE	1982	B-1079			
SE	1983	A-4833 A-5439			
SE NE NW		A-5439 A-5229			
S ¹ / ₄	1981	B-987			
E^{1}	1982	B-1079			
$N_{\frac{1}{4}}$		B-525			

13-			4.S.10.	1/16th
NW NW NW	1992	P-69 A-1902 A-1032		E on S A-796 W on N A-306 A-304
SE NW NW SE SE NW NW	1993 1993 1994 1997 1999 2001	A-846 B-1652 A-6600 P-206 A-7338 B-2271 A-7655 P-637		W on N F-40-203 E on N F-40-203 NW 1/16 1997 B-2105 W on N 1997 B-2105 W on N 1993 B-2185 W on N 2001 B-2476
S 1 N 1		1–785 1–1666		•
S N W N N N N W E N	1993 1997 1998 1998 1999 2001 2001	B-1652 F-40-203 B-2105 B-2164 B-2185 B-2271 P-637		

```
4.S.10.
                       Bk.
                                Pg.
                                              -1/16
                                                                      Bk.
                                                                               Pg.
 SE
                       57
           1932
                                               CE
                                                           B9566
                                                                      B-526
 NW
           1900
                       s3
                               338
                                               CW
                                                            1966
                                                                      B-526
 NW
                       A-1814
                                               N on W
                                                         Bdry.
                                                                      B-526
 SE
          1958
                       A-780
                                               NW
                                                           1966
                                                                      B-526
                                               CN
 NW
          1963
                                                           1966
                                                                      B-526
                       4
                               100
                                               NE
                                                           1966
                                                                      B-526
 NW
          1932
                       F-28-15
 SE
                                                           1900
1900
          1975
                       A-2749
                                                 on S
                                                                     s3
s3
 E_{\frac{1}{4}}
                      A-578
                                                 on
                                                           1900
                                                                     s3
S\frac{1}{4}
N\frac{1}{4}
          1900
                      s3
                               338
                                                                    "Ct
                                              Ε
                                                 on S
                                                           1911
          1900
                      s3
                               338
                                                on N Bdry 1910
                                                                       A-198
                                                                               A-199
E^{\frac{1}{4}}
                      R%W Bin #742
         1969
                                              NE
                                                           1973
                                                                      A-2467
S<sup>1</sup>4
         1958
                      A-785
N\frac{1}{4}
                      R%W Bin #745
          1969
 S눟
                     2
                            30
Sł
          1972
                     Re/W Bin #739
N^{\frac{1}{4}}
          1975
                    B-695
Wł
           1968
                      A-1637
Wł
          1976
                      Re/WBin#737
```

14			4.5.1	0.	1/16th	<u> </u>
NE SW NE NE NE NE	1993 1998 1999 2001 2002 2002	A-6600 7 275 B-2271 A-7655 B-2576 P-668		NE 1/16 NE 1/16	1999 1999	B-2271 P-509
S N N N C C E N N N C E N N N C E N N N C E N N N N	1993 1999 1999 1999 2002 2002	B-1399 C-442 A- 3442 B-2271 B-2271 B-2271 B-2576 P-668	I.O.O.F.	Cemetery 2	lst. Int.Pt. 2nd. Int.Pt. Ist. Int.Pt.	1993 C-442

```
4.S.10.
                   Bk.
                            Pg.
124
 SW.
         1896
                                     1/16
                   10
                                                            bk
                                                                   pg
 SW.
          1895
                                     S.on E.Bdry
                  s3
                                                    1900
                                                            s3
                           34
                                                               334-3.
SE
                                     S on W
        1900
                  s3
                                                    1900
                                                           s3
                                                                   33€
                           338
NE
        1900
                  s3
                           338
NE
                   A-1814
NE
        1932
                   F-28-15
        1888
                  10
                           60
        1889
                  10
                           67
        1892
                  10
                           86
        1896
                  10
                           124
        1895
                          34
400
                  s3
        1902
                 s3
NEWSC
        1900
                     334-336
        1900
                     334-336
        1900
                     334-336
        1900
                     334-336
       1900
                     334-336
```

```
4.S.10.
                             Pg∙
                    Bk.
                                                                           Bk.
                                                                                      Pg.
NE
         1966
                    B-526
                                                  N on E. Bdry.
         1963
NE
                             100
         1907
SE
                    CT-11 Pg. 2
 NE
         1978
                    A-3602
SE
         1979
                    Re/W Bin #741
 NE
         1986
                    A-5425
N<del>E</del>
        1986
1899
                    A = 5345
E_{\frac{1}{4}}
        1966
                    B-526
        1955
                    A-617
N4
        1968
                    R4W Bin #732
S^{\frac{1}{4}}
        1907
                     CT-11 Pg. 3
S14
        1950
                     2
                               32
C<sup>1</sup><sub>4</sub>
        1900
                     s_3
                            334
Wł
         1969
                     R%w Bin#749
N_{4}
                     A-1032
Ν'n
          1963
                     A-1096
N<sup>1</sup>4
                     A-1124
Νł
          1978
                     A-3442
```

<u></u>	•				
14		4.S	.10.		
		Bk. Pg.	1/16		Bk. Pg.
SE	1981	B-986	N on W-WC	1982	B-1056
SE	1981	B-987	N on W-WC	1985	B-1189
NW	1982	B-1047	c.s.	1986	A-5441
NW	1982	B-1056			
NW	1985	B-1189			
SW	1985	B-1189			
SE	1985	B-1205			
SW	1985	B-1205	Int.Pt. I.	0.0.F. L	.odge#114 C-206
·		· · · · · · · · · · · · · · · · · · ·			- · · · · · · · · · · · · · · · · · · ·
N_{4}^{1}	1981	A-4573	,		
N_{4}^{1}	1982	B-1047			
W^{1}_{4}	1982	B-1047			
W^{1}_{4}	1982	B-1056			
N^{1}_{4}	1984	A-5170			
S ¹ 4	1985	B-1189			
W^{1}_{4}	1985	B-1189			
S ¹ 4	1985	B-1205			
SS 1	1986	A-5441			
C 1	1986	A-5441	~		

14		4.S.10. 1/16th	
SW	1987 B-1245	S on W 1987 B-1245	
NE	1987 B-1281	NE 1987 B-1281	
SW	1989 B-1399	E on N 1992 P-69	
NE	1990 A-6127	NE 1993 B-1652	
NE	1992 P-69		
NE	A-1902		
NE	A-1032		
NE	A-5229		
NW	A-4918		
NE	1993 B-1652		
$W^{\frac{1}{4}}$	1987 B-1245	lst. In. Pt. I.O.O.F. 1990 6 / 456	:
$C^{\frac{1}{4}}$	1987 B-1245	2nd. In. Pt. I.O.O.F. 1990 6 / 456	
$E^{\frac{1}{4}}$	1987 B-1281	1 1 1 1 1 1 1 1 1 1 1 1 1 1 1 1 1 1 1 1	
E	1991 B-1556		
W C E E N N N	1992 7 / 132		
N ‡	1992 P-69		
N ‡	A-1287		
W 1/4 N 1/4 C 1/4	A-2125		
N ‡	1993 B-1652		
C ‡	1993 B-1652		

```
4.5.10
14--
             1972
                           A-2302
ΝE
             1932
                           F-28-15
NE
             1976
NE
                           Re/W Bin #738
             1963
                           5
                                 371
NE
                             Re/W Bin #736
             1976
SE
 WA
                             S 10
                                        A-570
             1954
                           4
                                         F-41-2
 S1/4
            1913
                                        'Re/W Bin#732
             1972
 N^{\frac{1}{4}}
 N_{\overline{4}}^{1}
             1972
                                        A-2285
 \mathbf{E}^{\frac{1}{2}}
             1972
                                        A-2302
                                        A-1637
 E^{\frac{1}{4}}
             1968
 Sł
             1932
                                        F-28-15
 S1/4
             1975
                                        Re/W Bin #746
 C^{\frac{1}{4}}
             1975
                                        Re/W Bin #747
  Ε¾
             1976
                                       Re/W Bin #737
 C1
                         Notes Bin
 N^{\frac{1}{4}}
             1976
                           A-2957
```

1_	15	· · · · · · · · · · · · · · · · · · ·	· · · · · · · · · · · · · · · · · · ·	4.s.10.	1/16th
	NE	A-	-4918		
;	SW	F-	40-106		
	SW SE	1997 1998	A-7335 B-2189		
-					·

15			4.S.10.			
		Bk.	Pg.	1/16		Bk. Pg.
NE	1982	B-1047		N on E-WC	1982	B-1056
NE	1982	B-1056		N on E-WC	1985	B-1189
NW	1985	B-1189		W on S	1985	B-1189
NE	1985	B-1189		C-W-NE 1/16	4 1985	B-1189
SE	1985	B-1189		W-E 1/164	1985	B-1189
SW	1985	B-1189		NE	1985	B-1189
SE	1987	B-1245		CE	1985	B-1189
SE	1989	B-1399		CS	1985	B-1189
E		A-2125		SE	1985	B-1189
E ¹ / ₄	1982	B-1047		W-E 1/64	1982	B-1047
E^{1}	1982	B-1056		SW	1985	B-1189
E^{1}_{4}	1985	B-1189		S on E	1987	B-1245
$S^{\frac{1}{4}}$	1985	B-1189				
S^{1}_{4}	1985	B-1189				
N^{1}_{4}	1985	B-1189				
E ‡	1987	B-1245				
		,				

	15			4.S.10.					
			Bk.	Pg.	1/16			Bk.	Þg.
	SE	1896	10	124	W on	S	1895	S3	40
	SE	1895	S3	34	E on	S	1895	S3	40
	SW	1913	F-40-59)	S on	E	1900	S3	336
	SW	1958	2	400					
	SW	1970	3	3 58					
	SW	1970	Re/W Bi	n #75 1 %#75	2				
	SW	1980	Re/W B	in#7 5 /	_				
	SE	1985	B-1205						
	SW	1 958	R/W Bin	#748					
W	R 4E	1958 1	R/W Bin	# 748 86					•
W	2 4 € E 4								·
100	R 4E	1892	10						
100	2 4 € E 4	1892 1954	10 A-570 S3 F-25-36	40					
100	Z 4 E E 4 S 4	1892 1954 1895	10 A-570 S3 F-25-36 2	40 400					
	F 4 E 5 4 5 1	1892 1954 1895 1925	10 A-570 S3 F-25-36 2	40 400					
	1 4 E E	1892 1954 1895 1925 1958	10 A-570 S3 F-25-36	40 400					
	14 E E = 14 S = 14 S = 14 W = 14	1892 1954 1895 1925 1958 1969	10 A-570 S3 F-25-36 2 Re/W Bi P-8	400 400 n # 749					
	146 E14 S14 S14 W14 E14 S14	1892 1954 1895 1925 1958 1969 1922	10 A-570 S3 F-25-36 2 Re/W Bi P-8 Re/W B:	40 400 -n # 749 63 -in # 750					
	14 E E 14 S 14 S 14 E 14 S 14 S 14 S 14	1892 1954 1895 1925 1958 1969 1922	10 A-570 S3 F-25-36 2 Re/W Bi P-8 Re/W B:	400 400 n # 749					

<u>16</u>			4. S.10.	1/16 th
SE SE	1997	F-40-106 A-7335	E an S W on N W on N	F-40-106 1998 B-2164 1998 B-2196
S¼		F-40-106		

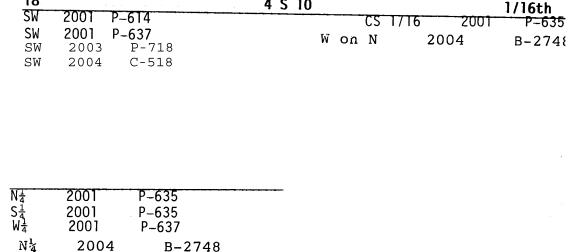
16-		4.S.10.				••		
		Bk. Pg.	1/16		Bk.	Pg.		
SE	1980	Re/W Bin	CS	1985		B-1189		
NW	1980	Re/W Bin #729	CE	1985		B-1189		
NW	1981	B-1010	E on S	1985		B-1189		
SW	1981	B-1010		_,,,,		D 110)		
NW	1985	B-1189						
SE	1985	B-1189						
NE	1985	B-1189						
SW	1985	B-1189						
NW	1970	R/W Bin #728						
SE	1 958	R∕W Bin #748						
W^{1}_{4}	1981	B-1010	•					
$S^{\frac{1}{4}}$	1981	B-1010						
N_{4}^{1}	1985	B-1189						
E^{1}	1985	B-1189						
W^{1}_{4}	1985	B-1189						
$S^{\frac{1}{4}}$	1985	B-1189						
•								
		_						

	16		Bk.	4.S.10 Pg. 1) . /16		Bk i	
	SE. SW. NW. SE. NW. SE	1959 1913 1959 1958 1970 1970	F-40-59 2 2 3	400 400 400 358 & 29	E on S. E on S E on S	Bdry. 1970 1970	#75%ee R/W I	Bir
•	E 4 W4 S4 S4	1959 1913 1959 1970 1970	2 F-40-59 2 3 Re/W Bin	400 400 360	-			

17	•			4.s.10) .	
		Bk.	Pg∙		1/16	
SE.	1959	2	400			
SW.	1895	S3	18			
NE	1958	2	400			
NW	1970	3	363.			
NE	1970	5	29-30			
NW	1987	B-128	32			
S ¹ 4	1959	2	400			
Ε'n	1959	2	400			
$W^{\frac{1}{4}}$	1893	10	102			
$N_{\overline{4}}^{1}$	1959	2	400			
S ¹ 4	1970	3	362			
$N_{\overline{4}}^{1}$	1969		Bin#7	26		
W 1	1987	B-128	32			
Na	1976	R/W	Bin #7	26		
7 1 4	1959	R/W B	in #72	7		

Bk. Pg.

Bk. Pg. 1/16 Bk. Pg. 1/16 Bk. Pg. NW 1979 B-881 NE 1980 Re/W Bin #729 E on S 1981 B-1010 SW 1981 B-1010, A-1207 NE 1981 B-1010 SE 1981 B-1010 NW 1982 B-1043 NE 1985 B-1189	•
NE 1980 Re/W Bin #729 CE 1981 B-1010 NW 1981 B-1010 W on S 1981 B-1010 NE 1981 B-1010 NW 1981 B-1010 NE 1981 B-1010 NW 1982 B-1043 NE 1985 B-1189	•
NE 1980 Re/W Bin #729 E on S 1981 B-1010 NW 1981 B-1010 W on S 1981 B-1010 NE 1981 B-1010 SE 1981 B-1010 NW 1982 B-1043 NE 1985 B-1189	
NW 1981 B-1010 SW 1981 B-1010, A-1207 W on S 1981 B-1010 NE 1981 B-1010 SE 1981 B-1010 NW 1982 B-1043 NE 1985 B-1189	
SW 1981 B-1010, A-1207 W SH S B 1010 NE 1981 B-1010 SE 1981 B-1010 NW 1982 B-1043 NE 1985 B-1189	
SE 1981 B-1010 NW 1982 B-1043 NE 1985 B-1189	
NW 1982 B-1043 NE 1985 B-1189	
NE 1985 B-1189	
SE 1985 B-1189	
NE 1970 R/W Bin #728	
N ¹ / ₄ 1981 B-1010	
W_{4}^{L} 1981 B-1010	
C_{4}^{1} 1981 B-1010	
E_{4}^{1} 1981 B-1010	
$ \begin{array}{ccccccccccccccccccccccccccccccccc$	
E½ 1985 B-1189	



4 S 10

18

18			4. S.10.
SW SW SW SW NW SW	1967 1959 1960 1982	R/W #810 A-796 B-331 B-407 R/W #730 B-1054	
	1975 1925 1924 1964 1886 1923 1915 1976 1976	4 / 32 A-1055 P4 / 6,12 P9 / 143 B-198	

1/16th

,, · · · · . · ·		-		· · · · · · · · · · · · · · · · · · ·		
18				4.S.10.		
		Bk.	Pg.	1/16		Bk. Pg.
NW	197 9	B-828		SN on W	1979	B-828
NW	1979	B-881		₩ on 🖊	1987	B-1282
NE	1979	B-881		E on N	1987	B-1282
NE	1981	B-1010		CW	1987	B-1282
SE	1981	B-1010		CE	1987	B-1282
NW	1982	B-1043		W on S	1987	B-1282
NE	1982	B-1043		•		,
NW	1987	B-1282				
NE	1987	B-1282				•
SW	1987	B-1282				
Sw	1989	A-5753				
N ₄	1979	B-828		Int.Pt. Woo	ods Town	C-244
W ¹ 4	1979	B-828		THU.FU. WOO	Jus Tuwn	U-244
$N^{\frac{1}{4}}$	1979	B-881				
E ¹ ⁄4	1981	B-1010				
S^{1}	1981	B-1010				
N^{1}_{4}	1982	B-1043				
SI Na	1930 S 1 1 987	A-5234 B-1282				
₩ ₄ ,E	1987	B-1282		· ~ ·		

·								
18	<u>-</u>		4	l.S.10.				
NW SE		A248 A1207			E on N CE 1/16	1991 1991	B-1538 B-1538	
SW		A-1536					- 1000	
SW SW		A-1536 A-1553						
SW SW SW	2001	A-1600 A-705 B-2428						
<u> </u>								
N 1/4		A-248						
N 1	1991	B-1538						
S ¹ / ₄	1991	P-52						
S ¹ / ₄		A-1207						
$C^{\frac{1}{4}}$		A-874						
$S_{\frac{1}{4}}^{\frac{1}{4}}$		A-874						
S 	1994	B∸1832			-			
E	1000	B-1010						
S C S S E S S S S S S S S S S S S S S S	1993 1993	P-119 A-6699						
\$ \frac{4}{4}	1993 1996	B-1987						

18			4. S.10.	1/16th
NW	1888	10 / 63		
NW SE	1888 1895	10 / 65 S3 / 18		
SW	1967	R/W #810		
NE	1970	3 / 363		
NW	1978	R/W #724		
W 1	1976	R/W #734		
5 S ½		A-188		
S ¹ / ₄	1924	4 / 32		
S ‡	1964	4 / 104		
N ‡ r1	1893	10 / 102		
<u> </u>	1893 1895	10 / 102 S3 / 18		
54 5 1	1033	A-353		
₩ S S S N E S S S S S N S N S S N S S N S		Ct. 21 / 80		
S ¹ / ₄	1924	40 / 5		
$S^{\frac{1}{4}}$	•	N/B (miles)		
$N_{\frac{1}{4}}^{\frac{1}{4}}$	1925	45 / 88		
S 1 / ₄	1973	R/W #758	٠ ا	

SE	2002	P-663
SW	2003	C-515
SW NW NW SW	2003 2003 2004 1970	P-711 P-718 C-518 A-2004

2003

19

 $\overline{\mathsf{W}_{4}^{\perp}}$

C-515

4\$10

1/16th

~ *|*

19			4.5.10.	1/16th
SW	1970	A-1974		
SW SE	1966 1922	5 / 142 P1 / 31		
SW	1972	R/W #759		
SE	1922	B-60		
SW		B-331		
NW		B-331		
SE		B-249		
$W^{\frac{1}{4}}$	1970	A-1974		
$N\frac{1}{4}$	1964	A-1055		
N 1 W 1	1967	R/W #763		
N 1	1886	P4 / 6,12		
N 4	1923	P9 / 143		
上章 1.11	1922	P1 / 31 R/W 763		
N E W E N W E N W W W W W W W W W W W W	1922	B-60		
$N^{\frac{1}{4}}$	1915	B-198		
$W^{\frac{1}{4}}$		B-331		

```
19
                            4.S.10.
                                                   1/16th
SW
         1968
                B-566
SE
         1968
                B-566
         1969
SW
                A-1715
         1959
NW
                A-796
NW
                B-407
SE
         1965
                5 / 112
NE
         1981
                B-1010
EEEEENNSNW
         1981
                B-1010
         1924
                ~40~
         1949
                    58
         1949
                    62
         1893
                10
                     102
         1924
               ~40~
                     / 5
                    В
                      (miles)
         1968
               B - 566
         1925
               F-25-36
         1959
               A-796
```

19			4.S.10.	1/16th
NW SW SW SW SE SE NW NW	1982 1983 1983 1987 1988 1988 1988 1989	B-1054 A-4880 A-4937 B-1255 B-1307 A-5641 A-1207 A-5753 A-1536	E on S S on E E on S N on E	1988 A-5641 A-1207 1968 B-566 1981 B-1010
SW NE	1989	B-1349 A-1207	·	
- W - 14 - 14 - 14 - 14 - 14 - 14 - 14 -	1983 1983 1930 1989 1973	A-4880 A-4937 A-5234 A-1207 A-5753 R/W #758 A-1207	S(mc,wc)	10 / 101

19		4.5.10.	1/16th
SE SE 1893 SE 1922 SW NE 1895 SW 1957 NW 1967 NW 1987	1 / 97 10 / 101 B-60 A-287 S3 / 18 A-719 R/W #810 B-1282	NE N on E NE W on N	1895 S3 / 38 S3 / 18 S3 / 18 1987 B-1282
N ¹ / ₄ 1924 E ¹ / ₄ 1896 E ¹ / ₄ 1893 W ¹ / ₄ 1922 N ¹ / ₄ 1922 N ¹ / ₄ 1895 N ¹ / ₄ 1895	4 / 32 1 / 81 10 / 119 1 / 83 10 / 102 B-60 A-188 B-60 A-225 S3 / 18 S3 / 18	In. Pt. Oceanpoint. Pt. Malaney In. Pt. Woods In. Pt. Edgewood In. Pt. Harris In. Pt. Pacific In. Pt. Pacific In. Pt. Mananey In. Pt. Rueppe	y,s Add. C-232 Town C-244 od Est. C-353 Nest.Bch C-80 c Av. P.C.C-98 c City C-84 y Add. C-97 s 1st. C-100

1057 / 710

19			4.5.10			
SE SW SE SE SE SE SE SW SW	1989 1990 1990 1990 1990 1990 1991 1992 199	B-1392 A-5943 B-1431 A-5993 B-1443 B-1448 B-1516 P-72 A-6455	N on E E on S E on S E on S	1990 1990 1991 1991		B-1431 B-1448 P-40 B-1516
S = 14	1989 1990 1991 1991 199	B-1392 B-1431 B-1493 P-52 A-6455 F-40-118		ods ific City ehart Tracts	1990 1991	A-5920 A-6083 P-52

	19				4.S.	10. 1	/16		
	NW NW SW SW SW SW SE SE	1993	A-1553 A-1600 A-880 A-705 A-705 A-1641 A-6533 B-303, F-40-118 F-40-118	-298		E or	ı S		B-1443
•	W14 N14 E14 W14 S14 N14 S14 E14	1993 1993	A-1553 A-874 B-60 C-437 B=1443 P-119 F-40-105		Pt.	Woods Nestucca Wilehart	Ridge	993 1993 1993	A-6534 C-437 P-119

	9 SW 199 SW 199			.10.	E on S	1997	Р-	.399
S	W 199 W 199 W 199	5 A-6940 5 A-6984 6 P-336 6 P-346 6 A-1789 7 A-7299						
1 V 	$ \begin{array}{ccc} I_{\frac{1}{4}} & & 19\\ \frac{1}{4} & & 19\\ \frac{1}{4} & & 19\\ \frac{1}{4} & & 19 \end{array} $	93 A-669 94 C-444 94 B-183 95 A-694 95 A-698 95 A-699 96 B-198 97 B-210 97 B-211	9 Int. Int. 2 Int. 0 Int. 4 Int. 5 Int. 7 Int.	Pt. Pt. Pt. Pt. Pt.	Wilehart Stone A Wilehart Nestucca Nestucca Edgewood Marge's Kiwanda	Tracts Ridge Ridge 2 Ridge 3 Est.	1993 1994 1994 1995 1995 1995 1997	A-6699 A-6859 B-1832 C-452 C-452 C-452 B-1933 C-474 A-7318

19			4.S.10.
SW	1997	A-7315	
SW	1998	A-7395	
SW	1998	A-7445	
SE	1999	P-495	
SW	1999	A-7510	
NW	2001	B-2428	
NW	2001	P-614	
SW	2001	A-7706	
NW	2001	P-637	
SW	2002	A-7745	
SW	2002	A-7746	
W ¹ / ₄	1997	A-7315	Int.Pt. Wilehart Tracts 1998 B-2155 Int.Pt. Edgewood Estates 1998 B-2207 Int.Pt. Wilehart Tracts 1999 A-7534 Int Pt Kiwanda Shores Ph 2 2002 A-7745 Int Pt Kiwanda Shores Ph 2 2002 A-7746
W ¹ / ₄	2001	B-2428	
N ¹ / ₄	2001	P-635	

.

.

19			4.S.10.	1/16th
SE		51 / 66		
- SE	1952	4 / 90		
SE	1976	R/W #767		
SW	1977	A-3112		
SW	1977	A-3285		
NW	1978	A-3464		
SW	1981	B-969		
SE	1983	B-1125		
W ¹ / ₄	1973	B-657		P.O.L. (south) S3 / 12
$N^{\frac{7}{4}}$	1967	A-353		Stone (A) R/W #765
N = 1		S3 / 12		In. Pt. Wilhart R/W #764
$N^{\frac{1}{4}}$		4 / 104		In. Pt. Wilhart B-1037
$N_{\frac{1}{4}}$	1975	R/W #548		Town Of Woods Hays -F / 40,44 F-40.
$N_{\frac{1}{4}}$		F-17-7		Town Of Woods Hays G / 4 / 19
	1978	A-3464		CL-1st & Camp 1966 A-1320
E ¹ / ₄	1978	A-3464		CL-2nd & Camp 1966 A-1320
S ¹ ⁄ ₄	1980	R/W #766		CL-1st & Camp 1976 A-2896
W-14 E-14 S-14 E-14	1981	R/W #760		
$S_{\frac{1}{4}}^{\frac{1}{4}}$	1983	B-1125		
9 4	1203	0-1163		:

```
20
                                                4.S.10.
 SE
          1992
                       A-6514
SW
                       F-40-118
SE
SW
                       F-40-118
F-40-105
SE
SW
                       F-40-106
          1999
                      P-495
SW
          2002
                      P-663
SE
          2002
                      B-2577
S<sup>1</sup>/<sub>4</sub>
          1992
                      A-6514
 S<sup>1</sup>4
W<sup>1</sup>4
                       F-40-118
                       F-40-105
W4
W4
S14
S14
                      F-40-118
                       5 / 112
          1998
                      P-472
         2000
                      P-611
```

.**				
20		4.S	.10.	
		B k . Pg.	1/16	
SW	1922	B-60	E on N	1981
S₩		B-249	W on N	1981
SE	1963	B-463	N on W	1981
SE	1975	Re/W Bin #768		
SW	19 7 6	Re/W Bin #767	•	
SW	1965	5 112		
NW	1981	B-1010		
NE	1981	B-1010		
SE	1981	B-1010		
SW	1983	B-1125		
W^{1}_{4}	1922	B-60		
W^{1}_{4}	1981	B-1010		
E^{1} ₄	1981	B-1010		
$N^{\frac{1}{4}}$	1981	B-1010		

Bk.

B-1010 B-1010

B-1010.

Pg.

20		4.S.10.	1/16th
	24 4 / 32	N on W	S3 / 18
	89 10 / 67		, . .
	93 10 / 101		
	22 B-60		
NW 18	95 S3 / 18		
SE 19	13 F-40-59		
18	95 S3 / 18		
$\frac{1}{4}$ 19			
1 4 193	24 40 / 9		
l 4 19!	58 2 / 400		
l 4 194			
$ \begin{array}{cccccccccccccccccccccccccccccccccccc$	49 4 / 62		
$1\frac{1}{4}$ 189			
$\frac{1}{4}$ 189			
$\frac{1}{4}$ 192		•	

20		4.5.10.
SE SW	1924	Bk Pg 1/16 "40" 19 "51" 66
SW	1968	B - 566
SE	1925	F-25-36
SW	1952	4 90
NE	1959	2 400
SW	1922	"P-1" pg.31
SE	1964	A-1172
N ¹ 4	1970	3 362
$W^{\frac{1}{4}}$	1922	"P-1" pg. 31
S¼	1927	"P-4" pg.76
W^{1}_{4}	1978	A-3464
W^{1}_{4}	1981	Re/W Bin #760

Bk


20 NE SW SE NW SW	1985 1988 1988	4.S.10. B-1189 A-5641 A-5711 A-1207 A-1207	NW CN CW SW S on E	A-1207 A-1207 A-1207 A-1207 A-1207
E \frac{1}{4} \\ \times \frac{1}{4} \\ \times \frac{1}{4} \\ \times \frac{1}{4} \\ \times \frac{1}{4} \\	A-1172 A-1207 A-1207			

20-			4.5.10	า		
SW SE SW SW SW	1989 1990 1990 1990 1990 1990 1991		7.5.10	NW 1/16 N on W	1990 1990	B-1431 B-1431
SE E 1/4 W 1/4 S 1/4	1990 1990 1990	B-1431 B-1431 WC B-1431	-			

21 SE SW	1999 2002	B-2301 B-2577	4.S.10.	S on W E on S SE CS	1/16th 1999 2002 2002 2002	B-2301 B-2577 B-2577 B-2577	
E 1/4 C 1/4 C 1/4 S 1/4 S 1/4 C 1/4	1997 1999 2002 2002	A-7335 B-2301 B-2577 B-2577					

21			4.5.10	1/16th
SW SW NW NE NE SW NE	1924 1925 1959 1958 1970 1964 1970	40 / 19 4 / 32 F-25-36 2 / 400 2 / 400 3 / 358 A-1172 R/W #751 R/W #752	SE E on S W on S S on E E on N E on N CW SW S on E	1913 F-40-59 1913 F-40-59 1913 F-40-59 1913 F-40-59 1970 R/W #757 1970 3 / 361 1982 R/W #761 1982 R/W #762 1895 S3 / 40
- 14 - 14 - 14 - 14 - 14 - 14 - 14 - 14	1967 1970 1973 1970 1970 1970 1967 1975	A-1440 Ct. 21 / 114 3 / 360 B-643 B-256 R/W #754 R/W #755 R/W #756 A-1440 R/W #769		

21			4.S.10.	1/16th
SW NE NW SW NE NW SW SW	1975 1980 1981 1981 1985 1985 1988	R/W #768 R/W #748 B-1010 B-1010 B-1189 B-1189 A-5711 F-40-118	E on N	1985 B-1189
E 14 W14 N14 N14 N14	1981 1981 1981 1985	6 / 169 B-1010 B-1010 B-1189		



```
ц.S.10.
Pg.
67 <u>S</u>
                  Bk.
SW.
        1889
                                   S1716 E-Bdry A-205
                  10
SE.
NE
SE
                                   E1/16 S-Bdry A-205
       A-205
        1913
                  F-40-59
                                   E on B. Bdry.
                                                     F-40-59
        1913
                  F-40-59
                                   CN
                                                      F-40-59
SW
        1913
                  F-40-59
                                   NE
                                                      F-40-59
SE
       1931
                                   CE
                  B-31
                                                      F-40-59
       1963
                                   CW
                                                      F-40-59
SW
                  B-463
                     Bin $748
                                   SW
                                                      F-40-59
NE
       1958
                R/W
                                   CS
                                                      F-40-59
SW
        1975
                 R/W Bin #768
S 4
E 4
        1893
                  10
                           103
       A-205
       1895
                  s3
                            40
E SN C E WS
       1901
                  s3
                           354
       1984
                 Re/wit bin #769A
      1913
                  F-40-59
      1913
                  F-40-59
                  F-40-59
      1913
```

22----

4.S.10.

SE	2000	B-2367
SE	2003	B-2674
SE	2004	B-2822

$\frac{S_{\frac{1}{4}}^{\frac{1}{4}}}{S_{\frac{1}{4}}^{\frac{1}{4}}}$	2000	B-2367
	2003	B-2674
$S^{\frac{1}{4}}$	2004	P-736
S_4^1	2004	B-2822

Ray's Addn to Cloverdale 2002 B-25 Park Addn 2004 B-277 Ray's Addn 2004 B-282

شج

22		· · · · · · · · · · · · · · · · · · ·	4.S.10.	<u>1</u> ,	/16th	
NW SW SE NW NW SE NW	1913 1913 1903 1958 1970 1970 1958	F-40-59 F-40-59 4 / 10 2 / 400 3 / 358 R/W #770 R/W #748	S on W W on N E on N S on E W on S CN	1895 1895 1895 1895 1895	S3 / 40 S3 / 40 S3 / 40 S3 / 40 S3 / 40 A-620	
W 1/4 W 1/4 W 1/4 N 1/4 S 1/4 S 1/4 V 1/4 E 1/4 W C) W 1/4	1967 1913 1925 1961 1932 1922 1903 1981	A-1440 F-40-59 Ct. 21 / 114 F-25-36 A-944 F-28-15 P8 / 63 AMA 5 / 72 6 / 169	In. Pt.	Secluded	Hills R/W	#77 0

22			4.S.10).				
	Bk.	Pg.		1/16			Bk.	Pq.
SE	1972	A-2273						- 5 -
SW	1931	B-31						
NW	1970	Re/W Bin#751	752ء					
SE	1903	AMA 5 73	α					
SE	1980	A-4082						
NW	1980	Re/W Bin						
SĘ.	1980	A-4252	_					
SE	1980	B-943		Int.Pt				C-215
W ¹ 4,	1973	в-643	-	Int.		Park A	Maa. Add. Clv.	A-4442 A-2713
S ¹ 4	1931	B-31					Add. Clv.	
$W^{\frac{1}{4}}$		B-256		Int. 1	Pt.	Ravs A	dd. Clv.	A-4252
$S^{\frac{1}{4}}$	1974	A-2716	#77 2				dd. Clv.R	
$W^{\frac{1}{4}}$	1967	A-1440				-	dd. Clv.R	
S ¹ ₄	1932	F-28-15	" " "				Add. Clv.	•
E ¹ 4	1932	F-28-15		Int.	Pt.	Park A	dd. Clv.	A-4730
$N^{\frac{1}{4}}$	1975	Re/W Bin#	750	Int.	Pt.	Park A	dd. Clv.	A-5147
$W^{\frac{1}{4}}$	1976	Re/W Bin #	769	<pre>Int.Pt</pre>	. Pa	rk Add	.Cloverda	1e C-19
$N^{\frac{1}{4}}$		F-17-7	,-	Int.Pt	. Ra	y Add.	Cloverda	le C-119

\ **.**

1	22			4.S.10.			
	SE SE NW SE	1981 1981 1982 1983	Bk. Pg. B-987 B-986 Re/W Bin# B-1145	1/16 W on N 748	1985	Bk.	B-1189
	SE NE NW NE SE NE	1985 1985 1985 1985 1985 1987	B-1189 B-1189 B-1189 B-1205 B-1205 B-1245				
•	NE E½ N¼ E¼ E¼ E¼	1989 1985 1985 1985 1989	B-1399 B-1189 B-1189 B-1205 B-1399	Int.Pt.Park	Add.Cloverda	le 199	90 P-4
!							

```
4.S.10.
 SE
         1990
                   B - 1449
 SW
         1991
                   A-6253
 SE
                   A-2090
 SE
                   A-4252
 SE
                   F-40-91
NW
                  F-40-106
 NW
                   A-7335
         1997
NEEW THAT IS NO WHE S
         1998
                   B-2189
                                    Int. Pt. Ray's Add. to Clover. 2000 B-233
         1999
                   P-496
         1999
                   B-2301
         1990
                   B - 1449
         1991
                   A-6253
                   A-4082
                   F-40-91
         1994
1997
1998
                         276
         1972
                   R/W
                        1039
```

ĺ	22	· · · · · ·		4.5.10.	1/16th	
	NE	1896	10 /124	E on S		A-93
1	SE	1896	10 / 126	NE		A-106
ļ	SE		A-93	S on W	1005	A-205
ĺ	SW	1005	A-205	N on E	1895	S3 / 40
	NE SW	1895 1895	S3 / 34			
	NE NE	1895	S3 / 40 S3 / 40			
	SE	1895	S3 / 40			
	NW	1895	S3 / 40			
	1101					
	$E^{\frac{1}{4}}$	1903	4 / 10			
	$E_{\frac{1}{4}}$		1 / 54			
	S 1	1889	10 / 66			
	$S_{\frac{1}{4}}$		A-72			
	S 1	1896	10 / 127			
	W±		A-205			
	W 1	1895	S3 / 40			
	N ‡	1895	S3 / 40			
	트 E S S S W W N S W	1895	S3 / 40			
	W₫	1901	S3 / 354			

23			4.S.10.		
SW	1998	P-496	CW 1/16	1998	B-2222
SW	2000	B-2367	CW 1/16	1999	P-542
SW	2003	B-2674	CW 1/16	2004	B-273:
SW	2004	B-2822	CW 1710	2004	D-213.

		the contract of the contract o
23		4.s.10.
NE	1976	Re/W Bin #736 N on E 1981
NE	1979	Re/W Bin #741
SW	1980	A-4082
SW	1980	A-4252
SW	1980	B-943
SE	1981	В-987
NE	1981	B-987
SE	1981	В-986
SW	1981	B-986
NE	1981	B-986
SW	1981	В-987
SW	1983	B-1145
$S^{\frac{1}{4}}$	1981	В-986
$S^{\frac{1}{4}}$	1981	B-987
$\frac{E^{1}}{4}$	1981	В-987
iv i	1975	R/W #746
		, , , , ,
i		

B-987

23			4.S	.10.			
		BK.	Pg.	1/16		Bk.	P٤
SW	1985	B-1189		CW		B-1205	- c
NW	1985	B-1189		W on S		_B-1205	
NW	1985	B-1205		CW 1/16	1989	B-1399	
NE	1985	B-1205					
SE	1985	B-1205					
SW	1985	B-1205					
NW	1 987 1989	B-1245					
NW	1989	B-1399					
$N^{\frac{1}{4}}$	1985	B-1189					
W^{1}_{Z}	1985	B-1189					·
W^{1}_{4}	1985	B-1205					
N^{1}_{2}	1985	B-1205					
E^{1}_{4}	1985	B-1205					
S^{1}_{4}	1985	B-1205					
C^{1}_{4}	1985	B-1205					
N 1 W1	1989	B-1399					
WI	1000	P 1200					

23			4.S.10.			
SW SW SW	1990	B-1449 A-2090 A-4252		CW 1/16 SW 1/16 W on S SE	1990 1990 1990	P-18 P-18 P-18 P-18
NW	1998	F-40-91 B-2189		E on S CW 1/16 CW 1/16 CW 1/16	1993 1995 1996	F-40-91 P-126 B-1873 B-1974
N ¹ / ₄ S ¹ / ₄ W ¹ / ₄	1998	A-5441 F-40-91 7 276	Int. Pt. Int. Pt. Int. Pt. Int. Pt. Int. Pt.	Rays Additi Rays Additi Rays Additi Rays Additi	on 199 on 199	2 A-6451 5 P-277

23			4.5.10.		1/16th	<u> </u>
- SW	1896	10 / 126	N on W	1895	S3 / 40	
SW		A-93	S on W	1895	S3 / 40	
NW	1896	10 / 124	W on S	1972	A-2273	
NW	1895	S3 / 34				
NE	1900	S3 / 338				
SW	1903	4 / 10				
SW	1970	R/W #770				
SW	1972	A-2273				
SW	1903	AMA 5 / 73				
N ¹ / ₊	,	2 / 32	In. Pt. S	Secluded	Hills R/	W #770
N 1 4 N 1 4 N 1 4	1888	10 / 60				
N ¹ / ₄	1889	10 / 67				
$N_{\frac{1}{4}}$	1896	10 / 124				
$N_{\frac{1}{4}}$	1895	S3 / 34				
$W^{\frac{1}{4}}$	1903	4 / 10				
$W_{\frac{1}{4}}$	1907	Ct. 11 / 9				
N 1	1913	F-41-2	•			
W ¹ / ₄ (wc)	1903	AMA 5 / 72				
N 1 4	1932	F-28-15	\			

24	-	4.S	.10.	10.				
		Bk. Pg.	1/16		Bk. Pg.			
NE	1980	A-4153	W on S	1981	B-986			
SE	1969	Re/W Bin 4	E on S	1981	B-986			
SW	1981	B-986	S on E	1981	B-987			
NW	1981	B-986	N on W	1981	B-987			
SE	1981	B-986	E on S	1981	B-987			
NW	1981	в-987	W on S	1981	B-987			
SW	1981	B-987	CN	1981	B-987			
NE	1981	B-987	CE	1981	B-987			
SE	1981	B-1009	NE	1981	B-987			
NE	1981	B-1009	S on E	1981	B-1009			
NE_	1981	B-1027						
S ¹ 4	1981	B-986	Hann	,				
S^{1}_{4}	1981	B-987						
N^{1}	1981	B-987						
E^{1}	1981	B-987						
W^{1}_{4}	1981	B-987						
E ¹ / ₄	1981	B-1009						

24			4.S.1	0.
		Bk.	Pg.	1/16
SE	1981	B-1024		NE
NE	1982	B-1079		N on E
NE	1983	A-4833		E on N
NW	1983	B-1125		
NE	1985	A-5263		
NW	1985	B-1205		
SW	1985	B-1205		
NE	1986	A-5353		
SE	1987	B-1255		
NE	1991	A-6327		-
E ¹ ⁄ ₄	1983	A-4833		
$N^{\frac{1}{4}}$	1985	A-5263		
W^{1}_{4}	1985	B-1205		
N 1	1986	A-5353		
N 1	1987	B-1281		
$N\frac{1}{4}$	1991	A-6327		
-т				

Bk. Pg.


A-5263 A-5263 A-**796**

1985

1985

1	24			4.S.10.	1/16	•
	NE	A-	-846		N on E	1994
	SE	A	-5265		N on E	1994
	NE	1994	P-206		CN	2003
	NE	1997	A-7338		NE	2003
	SE	2001	A-7706		CN	2003
	NE	2001	P-637		NE	2003
	SE	2002	A-7745			
	SE	2002	A-7746			
· N	E	2003	P-703			
N	E	2003	B-2688			
· N		2003	P-703			
N-	<u>1</u> 4	2003	B-2688			

B-1766 P-206 P-703 P-703 B-2688 B-2688



25			4.S.	10.		
SW NW SW NE	1983 1985 1985 1987	Bk. B-1090 B-1205 B-1205 B-1255	Pg.	1/16	Bk.	Pg.
NE NW NE NE NE NE	2001 2002 2002 2003	A-5265 B-986 A-7706 A-7745 A-7746 P-711				·
W ¹ ₄ E ¹ / ₄	1985	B-1205 A-5265				

25			4.S.10. 1/16th
SE	1959	2 / 401	
SE	1970	A-1867	
NE	1952	2 / 261	
SW	1963	R/W #773	
SW	1970	3 / 355	
SE	1976	5 / 374	
NE	1976	5 / 376	

E 1 E 1	1970	A-1867	
E 	1976	5 / 375	

25			4.S.10.			
		Bk.	Pg.	1/16		Bk. Pg.
NW	1981	B-987		W on N	1981	B-987
NE	1981	B-987		E on N	1981	B-987
NW	1981	B-987		NW	1981	B-986
SE	1981	B-987		SW	1981	B-986
SW	1981	B-987		SE	1981	B-986
NE	1981	B-1009		E on N	1981	B-986
NE	1981	B-1024		W on N	1981	B-986
SE	1981	B-1024		N on W	1981	B-986
				S on W	1981	B-986
N^{1}_{4}	1981	B-987		W on S	1981	в-986
W^{1}_{4}	1981	в-987		S on E	1981	в-986
$N^{\frac{1}{4}}$	1981	B-986		SSW 1/64	1981	B-986
S ¹ 4	1981	B-986		CSS 1/64	1981	B-986
E^{1}_{4}	1981	B-986		S on E	1981	B-1024
W ¹ 4 E ¹ 4	1981 1981	B-986 B-1024		SS 1/64	1981	B-1024

26-----NW 2003 B-2674 NW 2004 B-2822

W¹/₄ 2001 A-7670

í

4.S.10.

	26	<u> </u>	.S.10		1,	/16th	
NW NW NW SE SE NW SW	1896 1903 1963 1970 1970	A-93 1 / 54 10 / 126 4 / 10 R/W #773 3 / 355 R/W #770 R/W #778	N	on h	V	F-	40–242
S ¹ / ₄ W ¹ / ₄ S ¹ / ₄	1954 1889 1970	1 / 240 10 / 66 5 / 28,30			Secluded Secluded		R/W #770 C-345

.

26			4.S.10.			
SW	1980	B-904		S on E	1981	B-986
NW	1980	A-4252		N on E	1981	B-986
NW	1980	B-943		W on S	1983	B-1090
SE	1981	B-986				
NE NE	1981	B-986				
NW	1981	B-986				
NE	1981	в-987				
NW	1981	B-987				
SE	1983	B-1090				
SW	1983	B-1090				
NW	1983	B-1145				
N^{1}_{4}	1981	B-986				
$E^{\frac{1}{4}}$	1981	B-986				
$E^{\frac{1}{4}}$	1981	в-987				
$N^{\frac{1}{4}}$	1981	B-987				
$S^{\frac{1}{4}}$	1983	B-1090				
W^{1}_{4}	1983	B-1145				

26			4.S.10.		
NW NE SW SE NW NW NW NW NW NW	1985 1985 1985 1985 1990 1994 1998 2000	BK. B-1189 B-1205 B-1205 B-1205 B-1205 B-1449 A-4252 F-40-91 B-1783 P-496 B-2367	Pg 1/16 W on N N on W NW CN CW N on W W on N NW N on W E on N	1990 1990	Bk. Pg. B-1205 B-1205 B-1205 B-1205 B-1205 B-1449 P-18 A-2273 A-2273 F-40-91
N ¹ -2 S ¹ -4 E ¹ -2 W ¹ -4 C ¹ -2 W ¹ -4 N ¹ -4 W ¹ -2	1985 1985 1985 1985 1985 1990	B-1205 B-1205 B-1205 B-1205 B-1205 B-1449 F-40-91 B-1783			

	26		4.5.10.		
	• •		Bk. Pg.	1/16	Bk. P
	NW		A-2090	W_on N 19	72 A-2273
	SW		A-2090	CW 19	72 A-2273
	NW		Bk. 5 Pg. 155		
1	SW		Bk. 5 Pg. 155		
	NW	1972	A-2273		
	NW	1903	AMA 5 73		
	NW	1980	A-4082		
	SW	1980	A-4082		
1	$W^{\frac{1}{4}}$	1971	A-2090		
i	$W^{\frac{1}{4}}$		Bk. 5 Pg. 155		
	$W^{\frac{1}{4}}$	1971	A-2144		
i	$\overline{W}^{\frac{1}{4}}$	1971	B-667		
	ŴŦ	1977	B-755		
1	W^{1}_{4}	1980	A-4082		
	$S^{\frac{1}{4}}$	1970	Re/W Bin#774		
	S ¹ ₄ z	1980	R/W Bin #775		

Þg.

\$\frac{1}{4} N\frac{1}{4}	2001 2003	B-2499 B-2674	•
N_{4}^{1}	2004	P-736	
N¼	2004	B-2822	

```
4.S.10.
                            Βk
                                                     1/16
                                      Pσ
                                                                                   Bk
                                                                                          Pg
             1972
NE
                             A-2273
                                                       on W
                                                                       1942
                                                                                    A-2879
              1972
                             See Re/W Bin
                                                     W on S
SW
                                                                       1957
                                                                                    F-40-321
                                       #780
              1931
                             B-31
NW
SW
                             B-250
                                       96
SW
              1895
                         AM A-1
NE
              1903
                             AMA 5
                                       73
SW
              1932
                             F-28-15
              1957
                             F-40-321
SW
C^{\frac{1}{4}}
        1969-71
                            RYW Bin . #776
 N^{\frac{1}{4}}
       1931
                             B-31
 C^{\frac{1}{4}}
       1931
                             B-31
 WIZ
       1931
                             B-31
 C^{\frac{1}{2}}
                             B-250
 C^{\frac{1}{4}}
       1973
                             B-656
 N^{\frac{1}{4}}
        1974
                             A-2716
 N_{\frac{1}{4}}
        1932
                              F-28-15
        1942
                             A-2879
 W^{\frac{1}{4}}
  N^{\frac{1}{4}}
        1900
                              AMA 9
                                        46
  E^{\frac{1}{4}}
        1977
                              B - 755
```

```
4.S.10.
                          Bk.
                                   Pg.
                                              1/16
                                                                        Bk.
                                                                                  Pg.
                          R/W Bin 780
SW
          1967
                                               CE
                                                           1971
                                                                         A - 2144
NE
         1895
                         10
                                  126
         1970
NE
                          RYW Bin #770
SW
     (WC) 1970
                          3
                                  377
SE
         1970
                          R%W Bin #778
SW
         1939
                          A-115
NE
         1971
                          A-2090
SW
         1971
                          A-2090
NE
         1971
                          5
                                   155
                                            Inti. Pt5. Secluded Hills R/w 770
                       5 155
CT 11 Pg. 45
SW
          1971
Wa
        TAOR
Nł
        1961
                       A-944
C<sup>1</sup>/<sub>4</sub>
        1961
                        A-939
Νł
        1932
                        F-28-15
E¼
        1971
                       A-2090
TE E
        1971
                       Bk.5
                                Pq.155
E
        1971
                       A-2144
C^{\frac{1}{4}}
        1971
                       A-2144
E^{\frac{1}{4}}
        1971
                       B-667
```

```
27
                              4.S.10.
                                                         1/16th
SW
                 A-316
SW
                      83
NE
          1903
                 A - 93
NE
                      10
NE
          1896
                 10
                       126
NW
                 A-205
SW
          1895
                 S3 / 34
NW
          1913
                 F-40-59
SW
              €7 €21 / 48,137
SW
          1967
                 3
                   / 230
SW
          1956
                 4
                   / 96
WENNNNWN
          1889
                 10
                       66
          1889
                 10
                       66
          1889
                 A - 72
          1889
                 10
                       66
          1896
                 10
                       127
          1895
                 S3
                       40
          1902
                 S3
                    /422
          1900
                 S3
                    / 290
```

27			4.S.	.10.		
SW SE NE NE SE NE SW NW	1982 1983 1983 1985 1985 1985 1990 1991	Bk. B-1041 B-1090 B-1145 B-1189 B-1205 B-1205 B-1449 7 A-6253	Pg.	1/16 N on E CE 1/16 N on E W on S W on S	1990 1990 1986 1950	Bk. Pg. B-1205 B-1449 B-1449 F-40-366 F-40-367
C ¹ 4 E ¹ 4 E ¹ 4 N ¹ 4 C ¹ 4 E ¹ 4	1983 1983 1985 1990 1990	B-1145 B-1145 B-1205 B-1449 B-1449 B-1449		-		

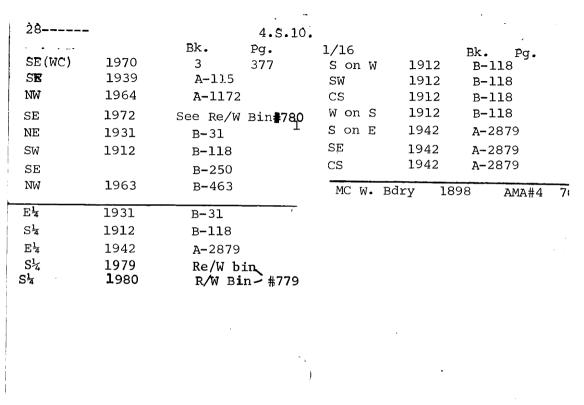
	27		4.5	5.10.	1/1	6		
	SW SW NE SW 1993 NE SW 1993 SW 1993	F-40-91 B-1704		N N E W	on N	895	A-2273 F-40-242 A-93 S3 / 40	
S S N C C S S N	5 1 4 1 1 1 1 1 1 1 1 1 1 1 1 1 1 1 1 1	A-1806 A-1010 A-895 A-4082 33 / 1,2 B-31 A-1807 A-6603 F-40-91 B-1704		·				

27			4.S.10.			
SW SE SW NE SW NW NE	1994 1994 1995 1995 1998 1999 1999 2000	B-1783 B-1783 P-282 P-359 P-496 B-2301 B-2367		CE 1/16 CE 1/16	1994 1997	B-1783 A-7264
S E CSS CSCNN C	1994 1994 1995 1995 1997 1997 1999 2000 2001 2001	B-1783 B-1783 B-1783 P-282 P-359 A-7264 A-7316 B-2301 B-2367 A-7670				

(27		4.S.	10
		Bk. Pg.	1/16
NE	1980	A-4082	
SE	1980	A-4082	
SE	1980	B-904	
SW	1980	B-904	
NE	1980	A-4252	
NE	1980	B-943	
NE	1981	B-987	
NE	1981	В-986	
El.	1980	A-4082	
E ¹ ⁄ ₄		A-4082 A-4082	
C ¹ 4	1980	A-4002	
$S^{\frac{1}{4}}$	1980	B-904	
$N\frac{1}{4}$	1972	R/W 1039	

Bk. Pg.

NW	2002	B-2577	
SE	2005	B-2847	



28		· · · · · · · · · · · · · · · · · · ·	4.S.10.	1/16t	<u>h</u>
SW	1949	1 / 83	SW		B-118
SW	1949	A-1172	W on S		B-118
SW	1949	4 / 58	CS		B-118
SW	1949	4 / 62	SW	1912	S3 / 466
NW	1889	10 / 67	CN	1912	S3 / 466
SE		A-316	E on N	1913	F-40-59
NE		A-205	W on N	1913	F-40-59
SE	1895	S3 / 34			
NE	1913	F-40-59			
NW	1913	F-40-59			
$W^{\frac{1}{4}}$	1903	4 / 7			
—E 1 /4	1889	10 / 66	W(mc/wc)	1893	10 / 108
$N_{\frac{1}{4}}$	1893	10 / 103			
\$ 1	1893	10 / 103			
S 1		B-118			
$E^{\frac{1}{4}}$	1902	S3 / 422			
W_E N S S E S C	1912	S3 / 466			
$C\frac{1}{4}$	1912	S3 / 466			
$N_{\frac{1}{4}}$	1913	F-40-59			

	<.						
-	28			4.S.1	0.		
l			Bk.	Pg.	1/16	Bk.	Pg.
	SE	1895	AM A -1	96			•
	NW	1975	Re∕₩	Bin #768			
	SE	1932	F-28-	-1 5			
	SE	1 95 7	F-40-	-321			
	SE	1980	B-904	4			
- 1	SW	1981	B-965	5			
	NW	1981	B-101	LO			
,	SE	1982	B-104	41			
	NW	1988	A-57	1 1			
Þ	S ¹ / ₄	1981	B-96		-		
	5-4	1701	D-70	,,			
	$N_{\frac{1}{4}}$	1981	Re/w1	t #769A			

- 1	28			4.510.	1/16		
i	SE	A	-462		E on N	A-205	
	SE	A-	-1110		E on N	F-40-10	
	NW	1992	A-6514		Won N	F-40-10	06
	NW		F-40-118		E on N	2002	B-2577
	SE	1993	A-6603				
	NW CF	1000	F-40-106				
	SE SE	1993 1993	B-1704 B-1723				
							
	N 1		-1172				
	N ₄ N ¹ ⁄ ₄		40–106				
	1144	2002	B-2577				

	28	·			4.5.10.
	NW SE NW SE SE SE NE SE NE	1990 1991 1991 1991 1994 1995 1995 1999 2001 2002	B-1431 7 A-6253 A-6253 B-1783 P-282 P-359 B-2301 B-2499 B-2577	79	
.	N 1 S 1 N 1	1991 1999 1999	A-6253 B-2301 B-2301	:	


S on E 1999 B-230°

28		<u> 4.</u> S	.10.	1/16th	
SE NW NW SW SE NW SE SE SE SE	1924 1924 1898 1967 1925 1956 1967 1956	Ct21 / 48,137 40 / 19 4 / 32 S3 / 192 3 / 230 F-25-36 4 / 96 R/W #780 4 / 96	S on W	1898	S3 / 192
E ¹ / ₄ W ¹ / ₄	1908 1903	Ct11 / 45 AMA 5 / 32	W(mc) N(mc) W(mc)	1903 1903	AMA 5 / 33 AMA 5 / 33 S3 / 19

29			4.S.10.		1/16th	
SW SW NW SW NW	1949 1994 1999 2000 2002	F-40-373 B-1759 P-495 B-2371 P-663		W on S W on S E on S E on S W on S W on S	1994 1996 1998 2000 2000 2000 2003	B-1759 P-335 P-472 B-2371 P-611 B-2649 P-756
S 1/4 W 1/4 S 1/4	1994 1998 1998	P-214 A-7349 P-472				

P-472 P-611 P-611

2000



29		4.S.10	•			
NW		Bk. Pg.	1/16		Bk. Pg.	
NE	1963	B-249 B-463	W on S	1979	B-838	
SW NE SW SW SW NW SW	1973 1975 1975 1964 1976 1979	Re/W Bin #785 Re/W Bin #768 Bk.4 pg.102 4 104 1 84 Re/W Bin #767 B-838 A-3920	W on S	1979	A-3920	
S 4 S 4 S 1/4 S 1/4 S 1/4	1979 1979 1 979 1 98 1	B-838 Re/W Bin#784 Re/W Bin A-4575				

29	-	· · · · · · · · · · · · · · · · · · ·	4.\$10.		1/16th	<u> </u>
SW SW NW NE NW SE SE	1949 1962 1951 1889 1893 1922	1 / 81 4 / 102 4 / 90 10 / 67 10 / 101 B-60 A-118 S3 / 190		S on E S on E SE CW	1899 1898 1880	S3 / 192 A-118 S3 / 192 (H) / 74
E S W W E W W E	1898 1880 1968 1903 1968 1972 1903	1 / 53 S3 / 190 (H) / 74 B-566 4 / 7 R/W #783 A-2349 AMA 5 / 32		E(wc) Govt. Lot. E(mc) S(mc) W(mc) W(mc) N(mc) W(mc)	1893 14 1899 1880 1880 1903 1903 1976	10 / 108 S3 / 192 S3 / 192 (H)/ 74 (H)/ 74 AMA 5 / 3 AMA 5 / 3 A-2964

.,.1

29 SW NE NW NW NE NW NE SW	1992 1992	A-6501 A-6514 B-1125 B-566 F-40-118 F-40-105 F-40-106 F-40-298	4.5.10.	E on S	1992	P-104
N 1/4 S 1/4 W 1/4 N 1/4	1992 1992	A-6514 P-104 F-40-118 F-40-118				

29			4.5.10.		
NW	1989	B-1392	N on W	1989	B-1392
NW	1990	B-1431	W on S	1992	A-6501
NE	1990	B-1431			
NW	1990	A-5993			
NW	1990	B-1443			
NW	1990	B-1448			
NW	1991	B-1516			
NE	1991	A-6253			÷
SW	1992	A-6423			
$W_{4}^{\frac{1}{4}}$	1989	B-1392			
NK 1 WC	1990	B-1431			
$W^{\frac{1}{4}}$	1990	A-5993			
S 1	1992	A-6501			
			2		

29-		4.5.			~
SW	1968	Bk Pg B - 566	1/16 N on W	1968	Bk Pg B - 566
SW	1949	4 58	S on E	1912	B-118
SE	1949	4 62		1712	D-110
NW	1922	"P-1" pg.31			
NE	1964	A-1172			-
SW	1972	A-2349			
NW	1922	B - 60			
SE	1912	B -11 8			
N ¹ 4	1927	"P-4" pg. 76			


See Re/W Bin #783

 $W^{\frac{1}{4}}$

1972

 $\overline{W_4^1}$ 2004 B-2766 Int Pt Beal's Addn 2004 B-27.

¢



NE NW SE NW NW NE NW	1983 1983 1983 1987 1988 1988	Bk. Pg. B-1125 A-4937 B-1147 B-1255 B-1307 A-5641 B-1349	4.S.10. 1/16 E on N	Bk. Pg. 1988 A-564
N ¹ 4 N ¹ 4	1983 1983	B-1125 A-4937		

		4 9	•	
30		4.S.1		
NW NE SE NW SW NW SE NE	1968 1968 1968 1969 1957 1957 1949	Bk Pg B-566 B-566 B-566 A-1715 A-719 A-719 4 58 4 90	1/16 E on S 196 CN 196 NE 196 CE 196	8 B-566 8 B-566
N E S C 4 W 4 , N 1 4 W 4 , W	1968 1968 1968 1968 1957 1980 1981	B-566 B-566 B-566 B-566 A-719 Re/W Bin#766 A-4612	MC-E on S Intitial Pt. P Int. Pt. River	B-566 .C.Hgts. A-4172 gate B-1349

.....

30- -		4.S.1	_	
NE NW SW NW SE NE SW	1893 1922 A-39 1963 1963 1963 1928 1968	Bk Pg 10 101 B-60 A-287 B-513 B-513 B-513 "51" 66 B-566	1/16 N on W 1968 E on N 1968 N on E 1968	Bk Pg B-566 B-566 B-566
N W N E W W	A-225 1963 1§94 1880 1968	B-513 s3 12 "H" 74 B-566	MC-S Bdry 1961 MC-WC-N Bdry P.C.LN Bdry MC-S Bdry 193 MC-S Bdry 188 MC-S Bdry(68.20 Sec 31) He AC-S Bank 188 MC-W Bank-Rv 18	10 10 s3 12 1 57 70 7 (Hays F() D E of NW ays F 46 0 "H" 7

30		
30		4.S.10.
NW	1976	B-732
WM	1977	A-3112
NW	1977	A-3285
SE	1979	B-838
SE	1979	A-3920
SE	197 9	A-3967
SE	1980	A-4331 #78IInt. Pt. 2nd Add. Pac. Word Re/W
NW .	1981	A-4331 #78IInt. Pt. 2nd Add. Pac. Wond.Re/W B-969 Int. Pt. Beals Add. A-4349
NW	1983	A-4880 Int. Pt. Beal Add. A-4296
$W^{\frac{1}{4}}$	1977	A-3112 #782-Int. Pt. Beals Add. Re/W Bin
W^{1}_{4}	1982	A-4667 Ref. Meridian SW cor. Bl. 8 Re/W
W^{1}_{4}	1982	A-4668 #793 Bin
		Mc on S. Bdry 1979 B-838
		MC on S. Bdry 1979 A-3920
		Int. P.t Beals Add. 1981, A-4599
		Int. Pt. Beals Add. 1982 A-4711
		Int. Pt. Pac. Wond. 1982 A-4800
		Beals Int. Pt. 1983 A-4902

30			4. S.10.
NF	1989	R_1392	NE

NE SW-WC NW NE NE NE NE	1989 1990 1990 1990 1990 1990	B-1392 6 448 4 A-5943 B-1431 A-5993 B-1443 B-1448	N on E 19 E 1/16 19 NE 1/16 19 NE 1/16 19 E on N 19 NE 1/16 19	B=1392 B=1392 B=1443 B=1443 B=1448 B=1448 B=1448 B=1491
N = 4 E = 4 W = 4 E = 4 N = 4	1989 1989 1989 1990 1990	B-1392 B-1392 B-1392 A-5993 B-1443	nt. Pt. 7th Add. Pacific nt. Pt. Nestucca keys nt. Pt. Fisher's 1st. Adnt. Pt. Beals Addition nt.Pt.Fishers-1st.Add-Fint.Pt.7th.Add-Pacific Cnt.Pt.2nd.Add-Pac.Wonder nt.Pt. Beals Addition nt.Pt. Beals Addition Nt.Pt Pacific City Htnt.Pt. Nestucca Manor	1990 6 445 dd. 1990 A-5963 1990 A-5963 ishers 1990 6 474 ity Hts.1990 A-59 land 1990 B-14 1990 A-6038 1990 A-6040 ts.1990 A-6046

Int.Pt.

Int.Pt. Nestűcca Keys

Int.Pt. Rivergate

Int.Pt. Nestucca Moanor

Int.Pt. Pacific Wonderland

Int.Pt. Pacific City Vac.

. Pacific City Vac.

Int.Pt. Pacific City Hts.4th Add C-293

Int.Pt.

Int.Pt.

C - 84

C - 97

C - 98

C - 99

C = 100

C-156

C-158

C-163

c-188

C - 193

C - 195

C - 200

C - 201

C-211

C - 272

C - 273

C - 295

C - 296

" 1St. Add.

" 2nd. Add.

" 3rd. Add.

30			4.5.10.
NE NW SE NW NE NW	1991 1992 1992 1990	B-1516 P-72 A-6423 A-6455 A-1207 A-880 A-705	NE Cor Govt. lot 7 1992 P-107 E on N 1991 P-40 NE 1/16 1991 P-40 E on N 1991 B-1516 NE Cor Govt.Lot 7 1991 P-61 NE 1/16 1992 P-76 NE 1/16 1992 P-79 NE 1/16 1992 P-105 CE 1/16 1992 P-107
SE W ¹ / ₄	1992 1991	A-6501 A-6197	Int. Pt. Rivergate 1991 P-39 Int.Pt. Pacific Wonderland 2nd. 1992 P-105 Larkins Subdivision 1992 C-439

30		4.5.10.
NW 1993 NW NE NW NE SE NW 1993 NW 1993 SE 1949 SE 1994 NW 1994 E 1/4 W 1/4	A-6533 B-303 F-40-118 F-40-298 F-40-298 F-40-298 P-139 B-1696 F-40-373 B-1759 P-209 F-40-118 F-40-298	Int.Pt. Pacific wonderland 1St. C-304 Int.Pt. Pacific wonderland 2nd, C-311 Int.Pt. P.C. Hts. 5th Add. C-317 Int.Pt. Neskowin Heights C-335 Int.Pt. P.C. Hts. 7th Add. C-356 Int.Pt. Henderson Hts C-364 Int.Pt. Rivergate C-413 Int.Pt. Rivergate 1993 A-6591 E on N CE 1/16 1993 P-130 Int.Pt. Rivergate 1994 B-1741 Int.Pt. Fishers Subd. 1994 A-6884 Int.Pt. Fisher 1st. Add. 1994 A-6884

NW 1995 A-6984 NW 1996 P-336 NW 1996 P-346 NW 1997 A-7299 NW 1997 A-7318 NW 1997 A-7315 NW 1998 A-7445 E\frac{1}{4} 1998 A-7349 \text{W}\frac{1}{4} 1998 A-7349 \text{Int. Pt. Fishers Subd.} 1996 A-7088 \text{Int. Pt. Fishers Subd.} 1996 A-7088 \text{Int. Pt. Fishers Subd.} 1996 A-7117 \text{Int. Pt. Fishers Subd.} 1996 A-7117 \text{Int. Pt. Fishers Subd.} 1996 A-7117 \text{Int. Pt. Fishers Ist. Add.} 1996 A-7117 \text{Int. Pt. Pacific Wonderland Ist.1996 P-386} \text{Int. Pt. Pacific Wonderland 2nd.1996 P-386} \text{NE*Cor Govt lot 7} 1998 P-492	30			4.S.10.		
	NW NW NW NW NW NW NW NW NW	1995 1996 1996 1997 1997 1997 1998 1998	A-6984 P-336 P-346 A-7189 A-7299 A-7318 A-7315 A-7395 A-7445	Int. Pt. Ocean Valley View - Int. Pt. Fishers Subd. Int. Pt. Fishers lst. Add. Int. Pt. Fishers Subd. Int. Pt. Fishers lst. Add. Int. Pt. Pacific Wonderland Int. Pt. Pacific Wonderland	1995 1996 1996 1996 1996 1st.1996 2nd.1996	A-7088 A-7088 A-7117 A-7117 P-386 P-386

30			4.5.10.		
NE NW SE NW SW NW NW	1999 1999 2000 2001 2001 2002 2002 2002	P-495 A-7510 B-2371 A-7706 P-648 A-7745 A-7746 P-663	E on S-MC 1/16	2001	P-648
NW	2003	C-515	Int.Pt. Pacific City Hts.7th Fisher's lst. Addition Int Pt-Beal's Addition Int Pt-Beal's Addition Int Pt Pacific City Heights Int Pt - Beal's Addition Ref Mon-Int Pt Beal's Addn	. 1999 2000 2001 2001 2003 2003 2003	A-7526 A-7617 B-2493 B-2494 A-7820 B-2681 B-2681

30			4.S.10. 1/16	ith
NW SE NW NE NW SE	1970 1962 1966 1922 1972 1972	A-1974 A-1028 5 / 142 pl / 31 R/W #759 A-2349		
W ¼ 4 E ¼ 4 E ¼	1968 1972	A-809 R/W #783 A-2349	S(mc) 197 S(mc) 197 S(mc) 196 Fishers Sub 1st. 198 Fishers Sub. Pacific Wonderland 1st. Pacific Wonderland Rivergate 198 Rivergate 197 Rivergate 1st. Add.	2 A-2349 2 A-1028 0 B-908 A-3423 A-4083 R/W #794 0 A-4084
	•		No.	

31			4.5.10.	1/1	6th	· · · · · · · ·
NW SW NE NE NE NE NE	1949 1994 2000 2001	F-40-298 F-40-298 F-40-298 F-40-373 B-1759 B-2371 P-648	MC E. MC E. E on N-	line Line Line -MC 1/16 on N	1994 1996 2000 2001 2005	B-1759 P-335 B-2371 P-648 P-796
W ¹ / ₄ N ¹ ⁄ ₄		F-40-298 4 / 99	N ((mc)	4	99

31		4.5.10		
•		Bk. Pg.	7 /7 6	g.
NE	1949	4 58		9•
NE	1962	A-1028		
SW (WC)		A-1174		
NE	1972	A-2349		
NE	1973	Re/W Bin #785		
NE		4 102		
NE	1964	4 104 MM	MC 1972 R/W Bin #786	
NE		1 84		3-838
NE	1979	B-838		3-838
W ¹ 4		A-1174	MC N Bdry. 1962 A	7.004
1				-102{
:			1/64 ==	,
1				-1174
İ				-2 349
			MC N Bdry 4	102
			MC N Bdry. 1904 A	-1355
1		_ ~		
1			1	

31		4.	S.10.		
 NE NE NE NE NE NW-WC NE SW SE	1979 1979 1980 1983 1990 1992 1992	Bk. Pg. A-3920 A-3967 A-4331 B-1147 6 448 A-6423 A-1089 B-1629 A-6501	1/16 EE 1/64 So.Line	вк 1991 7	Pg. 104
W S ¹ / ₄ S ¹ / ₄	1990 1992	6 462 A-1089 B-1629	MC on N Bdry MC MC E.line	1989 6	A-3920 422 A-6501

<u>31</u>			4.S.10.	1/16t	: h
SW(wc) NW SW(wc) SW(wc) NE NW NE SW	1963 1963 1962 1963 1968 1968 1957 1957	B-513 B-513 1 / 501 3 / 36 B-513 B-566 B-566 A-719 A-719	E on N	1968	B-566
₩ ¹ / ₄ ₩ ¹ / ₄ ₩ ¹ / ₄ 1.4 W ¹ / ₄	1963 1964 1901 1968 1957	B-513 1 / 501 3 / 37 S3 / 358 B-566 A-719 F-40-205	E on S 1/32 S(mc) 1/64 E(mc) N(mc) N(mc) N(mc) E on N (mc)	1957 Hays Hays 1962 1972	A-719 10 / 134 3 / 37 S3 / 80 57 / 70 F / 50 F / 49 B-566 4 / 97 R/W #795

32	4S10		1/16	ch
		NE	2005	B-292
		N on E	2005	B-292
		W on N	2005	P-796

t_{n_} 1

32			4.S.10.	1/16th
NW NE NW SE SE SE SE	1968 1949 1949 1962 1967 1971 1971	B-566 4 / 58 4 / 62 A-1028 5 / 105 B-602 5 / 164 A-2446	N on W NE CE CE	1970 A-2023 1970 A-2023 1970 A-2023 1974 A-2599
N E C C E E E N	1970 1970 1967 1967 1974 1974 1979	51 / 63 A-2023 A-2023 5 / 129 5 / 276 R/W #797 A-2599 R/W #784	W(mc) W(mc)	1927 5 / 7 1972 R/W #795
N E C C E E E N	1970 1967 1967 1974 1974	A-2023 A-2023 5 / 129 5 / 276 R/W #797 A-2599		

32			4.5.10.	1/16	ith
NW SE NW NW SE NW NW	1973 1975 1964 1977 1979 1969	R/W #785 R/W #799 4 / 102 4 / 104 1 / 84 F-20-8 B-838 A-3920 F-40-298	W on N CE NE(wc) CE NE N on E W on N W(mc)	1979 1969 1974 1974 1978 1978 1979 1979	A-3920 A-2734 B-686 B-686 A-3517 A-3517 B-838 B-838 6 / 422
C C C C C C C N E	1974 1976 1969 1979 1979 1977	B-686 R/W #796 A-2734 B-838 B-838 F-20-8			

32		4.5	.10.		
NW SE NW	1979 1980 1980	Bk. Pg. A-3967 A-4205	1/16 CE N on E	1967 1981	Bk. Pg. 6 163 B-965
NE SE	1980 1981 1981	A-4331 B-965 A-4440	E on N CE NE CE CE-WC	1981 1981 1981 1981 1981	B-965 B-965 B-965 Re/W Bin #798 Re/W Bin
C ¹ 4 E ¹ 4	1981 1981	B-965 B-965	N on E NE	1981 1981	A-4575 A-4575
N ¹ 4	1981	<u>B</u> −965	CE	1982	B-1051
					·

32 NW NW SE SE	1983 1992	Bk. B-1147 A-6423 A-2146	Pg.	4.S.10.	1/16 W on N l MC W line E on N	Bk 992 1992 1992	Pg. A-6501 A-6501 P-104	•
NW SE SW NW NW SE SE	1992 1992 1992 1993 1993	A-2085 A-2002 B-1629 B-1629 A-6501 B-566 P-121 P-124			CE 1/16 W.S.		P-110	
E \frac{1}{4} N\frac{1}{4} N\frac{1}{4} C\frac{1}{4}								

4.S.10.

CE 1/16	1993	P-166
W on N	1994	B-175
MC W. line	1994	B-175
CE 1/16 WC	1994	P-205
NE 1/16	1994	P-214
MC W. line	1996	P-335
₩ on N	1996	P-335
E on N	1998	P-472
CW 1/16 W on N	1999 2000	P - 532
		B-2371
MC W. Line CE 1/16	2000 2000	B-2371 P- 578
F on N	2000	P-611
GE 1/16	2001	P-621
Won N 1/16 200	003	B-2549
200	•	1 - / 30

1993 P-166 1993 B-1725 1994 P-205 1994 P-214 1999 P-532 2005 B-2869

CECNCNE C NCNE C

	3
N	E
N	W

E C N W E N E C W E

4.S.10

			110110
NE		B-118	N on E
NW	18 9 6	S3 / 80-1	CE
NE	1896	S3 / 80-1	NE
SE	1896	S3 / 80-1	CE
SW	1896	S3 / 80-1	N on E
NW	1972	A-2349	NE
NW	1963	B-513	N on E
NE.	1912	B-118	

80 - 1

80 - 1

80 - 1

80 - 1

190

358

358

358

B-118

S3

S3

S3

S3

S3

S3

\$3

S3

B-118

1896

1896

1896

1896

1898

1901

1901

1901

1912

1896

1896 1901

S3 80-1 **S3** / 358 B-118

B-118

80 - 1

135

80 - 1

80 - 1

80 - 1

80 - 1

80 - 1

S3 /

300 298

10

S3

\$3

S3

\$3

S3

1912 1967 1967

S(mc)

W(mc)

E(mc)

S(mc)

N(mc)

CS(mc)

n E

1896

1896

1896

1896

1896

1896

00			
NE	1994	B-1783	
NE	1995	P-282	
NE	1995	P-359	
SW	1999	B-2265	
NE	1999	B-2301	

2001 2005

NE SW

1700
-282
-359
-2265
2301
-2499
B-2860

W on S	1995	P-311
CW 1/16	2001	P-621
CW 1/16	2003	B-2642
W on S	2005	B-2860

N÷	1999	B-230 (
W ¹ / ₄ E ¹ / ₄ C ¹ / ₄ S ¹ / ₄	2001	P-621
E 🖁	2001	B-2499
$C^{\frac{1}{4}}$	2003	B-2642
S¼	2005	B-2860

33			4.S.10.	1/16th
NE NW NE SW SE SE SW	1956 1949 (wc) 1970 1967 1939 1971 1971 1971	4 / 96 4 / 62 3 / 377 5 / 105 A-115 B-602 B-602 5 / 179 5 / 164	CN CW CN NE CN NW CW NW CW CW	CT. 21 / 50 S3 / 62 S3 / 62 S3 / 62 1911 Ct. 5 / 60 1911 Ct. 5 / 60 1971 A-2174 1968 R/W #802 1974 B-666 1978 A-3412
CSSSWWWCC	1970 1971 1971 1967 1974 1974 1974	S3 / 62 S3 / 376 B-602 A-2174 5 / 276 R/W #797 A-2599 B-666 A-3412		

33-					
33-		4.8.1			
		Bk. Pg.	1/16		Bk. Pg.
NE	197 2	See Re/W Bin#7	780 NE		B-250
SW	1973	A-2446	NE	1986	R/W Bin #801
NE		B-250			
NE	1 895	Am A-1 96			
SW	1975	Re/W Bin # 79 9)		
NE	1932	F-28-15			
NE	1957	F-40-321			
SW	1977	F-20-8			
E ¹ 4	1895	A-1 96			
W ¹ 4	1977	F-20-8			
N^{1}_{4}	1979	Re/W Bin			
$N^{\frac{1}{4}}$	1980	R/W Bin #779)		
			•		

33			4.S.10				
		Bk.	Pg.	1/16		Bk.	Pg.
NE	1980	B-904	Ü	NW	1981	B-965	- 5•
SE	1980	B-904		CN	1981	B-965	
SW	1980	A-4205		N on W	1981	B-965	
NW	1981	B-965		N on W	1981	A-457	5
SW	1981	A-4440		N on W	1967	6	298
NE	1982	B-1041		NE	1967	6	299
NE	1991	7	79	ĊÑ	1988	A-560	
SW	1991	, ,,,,,,	73	NE	1988	A-5609	9
SW		A-2085		NW 1/16	1989	A-582	3
N^{1}_{4}	1981	B-965	,	CN 1/16	1989	A-582	3
E½	1980	B-904		CW 1/16	1989	A-582	3
W^{1}_{4}	1981	B-965		CW 1/16	1989	A-583	3
$S^{\frac{1}{4}}$	1981	A-4441		NW 1/16	1992	7	131
N^{1}_{4}	1981	A-4575					

3----- 4.S.10.

SW NE SW NE NE NE NE SW	1992 1993 1993 1993 1993 1993	B-1629 A-1110 P-121 P-124 A-6603 B-1704 B-1723 A-462 A-2174	
S \frac{1}{4} \\ \text{V} \frac{1}{4} \\ \text{W} \frac{1}{4} \\ \text{C} \frac{1}{4}	1992 1993 1994	-4440 P-109 A-2174 B-1725 B-1746	

N on W A-3517 CW 1/16 1993 B-1725

33				4.s.10.			1/1	6th
NE NW	1951	4 / 96 B-118			W on N on			B-118 B-118
NE NE	1895	S3 / 34	48-137		NW CN	N		B-118 B-118
NE NE	1967 1967	3 / 230 R/W #780	10 107		CW N on	r	1895	B-118 S3 / 34
NE	1951	A-316			NE CN	C	1895 1895	S3 / 34 S3 / 34
트 N W C E W C S C S	1896 1893 1895 1901 1969 1969 1969 1970	10 / 125 10 / 103 B-118 B-118 S3 / 34 S3 / 358 B-579 B-579 R/W #803 R/W #800			CW CW NE N on CN CN	W	1969 1969 1970 1970 1970 1967	B-579 R/W #804 A-2023 A-2023 5 / 128 S3 / 466
V 1 V 1 N 1 1	1970	A-2023 B-118		, <u>)</u>				

W딒

 $N_{\frac{1}{4}}$

1994

1995

1995

1997

2001

2001

B-1783	
P-282	
P-359	
A-7316	
B-2499	
B-2499	

CW 1/16th

2001

B-24

34			4.5	10.		
		Bk	Pg.	• 1/16		Bk. Pg.
SW	1971	B-602		W on S	1971	B-602
SW	1971	5	17 9	W on S	1971	5 173
SE	1971	B - 602		W on N	1957	F-40-321
SE	1971	5	169			
NW	1972	See Re,	/ W Bin	#780		
NW		B-250				
NW	1895	AMA-1	96			
NW	195 7	F-40-3	21			
	1051			_		•
S ₄	19 71	B-602				
W ¹ 4	1895	A-1	96			
1						
1						
ĺ						

34	4.S.10.					
		Bk.	Pg.	1/16		Bk. Pg.
NE	1980	A-4082		CN	1982	B-1041
NW	1982	B-1041				
				S on E	1983	B-1090
NE	1983	B-1090		SE		A-1010
SE	1983	B-1090		w on S	1970	R/W #850
NE	1985	B-1205				
NW		A-462				
NW		A-1110				
C ¹ / ₄	1982	B-1041				
E^{1}_{4}	1983	B-1090				
$N_{\frac{1}{4}}$		A-1010				
•						

34				4.S.10	•		
			Bk.	Pg.	1/16	Bk.	Pg.
	SE	1980	B-904		E on S	1980	B-904
	NE	1980	B-904		W on S	1980	B-904
	NW	1980	B-904		S on E	1980	B-904
	SW	1980	B-904		CN	1980	B-904
	NW	1991	7	79	CS	1980	B-904
	NE		A-2090		CE	1980	B-904
	NW	1993	A-6603		CW	1980	B-904
	NW	1993	B-1704		NE	1980	B-904
	NW	1993	B-1723		SE	1980	B-904
					C-S-N 1/64	1980	B-904
	E^{1}_{4}	1980	B-904		WC-C-S 1/64	1980	B-904
	W^{1}_{4}	1980	B-904		C-S-N 1/64	1988	A-5617
	S^{1}_{4}	1980	B-904		CN 1/16	1988	A-5617
	W^{1}_{4}	1980	B-904		W on N	1986	F-40-366
	C^{1}_{4}	1980	B-904		W on N	1950	F-40-367
	$N^{\frac{1}{4}}$		A-895		NE		F-40-227
	$N^{\frac{1}{4}}$	1993	A-6603		NE		F-40-224
	N 1	1993	B-1704				
	N ¹ / ₄ N ¹ / ₄ N ¹ / ₄	1993	B-1723				
	•			_			

34			4. S.10.	1/1	6th
NW NW NW NW	1895 1967 1956	A-316 S3 / 34 Ct. 21/ 48-137 3 / 230 4 / 96	N on W CN NE CE CN CN CN CE NE	1895 1962 1980 1980	S3 / 34 A-1806 A-1806 A-1806 A-1010 A-4165 A-4165
W 1/4 W 1/4 N 1/4 N 1/4 C 1/4 S 1/4	1896 1895 1970	10 / 125 S3 / 34 A-1806 A-1807 A-1806 R/W #805		1908	A-4165

3/5	-	4.S.10.					
		Bk. Pg.	1/16		Bk. Pg.		
NW	1980	B-904	S on W	1980	B-904		
SW	1980	B-904	CE 1/16	1992	B-1655		
NW		A-2090	32 1,13	,,,,,,	<i>b</i> 1000		
NW	1994	B-1783					
NE	2005	B-2847					

 W^{1}_{4} 1980 B-904

3	5						
			Bk. Pg.	1/16		BK.	Pو
N		1980	A=4082	NW	1983	B-1090	-
	E	1981	B-986	CS	1983	B-1090	
S	E	1983	B-1090	CE			•
S	W	1983	B-1090	CN	1 883	B-1898	
N	E	1983	B-1090	S on W	1983	B-1090	
N	W	1983	B-1090	E on S	1983	B-1090	
ŀN	W	1985	B-1205	W on N	1983	B-1090	
N	E	1985	B-1205				
							
	14	1983	B-1090				
	14	1983	B-1090				
S		1983	B-1090				
W	4	1983	B-1090				
C N	1. 1. 4.	1983 1985	B-1090 B-1205				
S	4	1985	B-1203				
				<i>(</i>			

35			4.S.10. 1/16th
NE	1963	R/W #773	
SW	1970	3 / 353	
NE	1970	3 / 355	
NE		3 / 372	
SW	1970	R/W #806	
NW	1970	R/W #778	
SW	1971	B-602	
SW	1971	5 / 169	
S ¹ / ₄	1959	2 / 400	
S≟	.505	1 / 240	
$N^{\frac{7}{4}}$	1970	5 / 28-30	
$N^{\frac{7}{4}}$	1970	R/W #774	
S 1/4 1/4 1/4 1/4 1/4 1/4 1/4 1/4 1/4 1/4	1980	R/W #775	
•			

1	36			4.S	.10.			
			Bk.	Pg.	1/16		Bk. Pg.	
	NE	1981	B-986	_	W on N	1981	B-986	
i	NW	1981	B-986				5 700	
	NE	1981	B-1024					
1	NW	1983	B-1090					
	SW	1983	B-1090					
	NW	1985	B-1205					
	SE	1985	B-1203					
	NE	1982	R/W Bin	#56 2				
_								
	N_{4}^{1}	1981	B-986					
	W^{1}_{4}	1983	B-1090					
	$S^{\frac{1}{4}}$	1983	B-1090					
	S^{1}_{4}	1985	B-1203					

36		4.5.1
SE SE NE NE NW NW NE	1959 2 / 401 1962 1 / 497 1957 3 / 10 1968 B-566 1970 A-1867 1963 R/W #773 1970 3 / 355 1976 5 / 374	
N ¹ / ₄ E ¹ / ₄ E ¹ / ₄	1962 1 / 497 1976 5 / 373 1990 6 / 462	

1/16th